

Coral Gables, FL The National Community Survey

Report of Results 2021

Report by:





Visit us online! www.polco.us

About The NCS™

The National Community Survey™ (The NCS™) report is about the "livability" of Coral Gables. A livable community is a place that is not simply habitable, but that is desirable. It is not only where people do live, but where they want to live. The survey was developed by the experts from National Research Center at Polco.

Great communities are partnerships of the government, private sector, community-based organizations and residents, all geographically connected. The NCS captures residents' opinions considering ten central facets of a community:

- Economy
- Mobility
- Community Design
- Utilities
- Safety
- Natural Environment
- Parks and Recreation
- Health and Wellness
- Education, Arts, and Culture
- Inclusivity and Engagement

The report provides the opinions of a representative sample of 369 residents of the City of Coral Gables collected from September 21st, 2021 to November 16th, 2021. The margin of error around any reported percentage is 5% for all respondents and the response rate for the 2021 survey was 14%. Survey results were weighted so that the demographic profile of respondents was representative of the demographic profile of adults in Coral Gables.





How the results are reported

For the most part, the percentages presented in the following tabs represent the "percent positive." Most commonly, the percent positive is the combination of the top two most positive response options (i.e., excellent/good, very safe/somewhat safe, etc.). On many of the questions in the survey respondents may answer "don't know." The proportion of respondents giving this reply is shown in the full set of responses included in the tab "Complete data." However, these responses have been removed from the analyses presented in most of the tabs. In other words, the tables and graphs display the responses from respondents who had an opinion about a specific item.

Comparisons to benchmarks

NRC's database of comparative resident opinion is comprised of resident perspectives gathered in surveys from over 600 communities whose residents evaluated the same kinds of topics on The National Community Survey. The comparison evaluations are from the most recent survey completed in each community in the last five years. NRC adds the latest results quickly upon survey completion, keeping the benchmark data fresh and relevant. The communities in the database represent a wide geographic and population range. In each tab, Coral Gables's results are noted as being "higher" than the benchmark, "lower" than the benchmark, or "similar" to the benchmark, meaning that the average rating given by Coral Gables residents is statistically similar to or different (greater or lesser) than the benchmark. Being rated as "higher" or "lower" than the benchmark means that Coral Gables's average rating for a particular item was more than 10 points different than the benchmark. If a rating was "much higher" or "much lower," then Coral Gables's average rating was more than 20 points different when compared to the benchmark.

The survey was administered during the COVID-19 pandemic, a time of challenge for many local governments. While we provide comparisons to national benchmarks, it is important to note that much of the benchmark data was collected prior to the pandemic. This may impact how your City's 2021 ratings compare to other communities' ratings from the past five years.

Methods

Selecting survey recipients

All households within the City of Coral Gables were eligible to participate in the survey. A list of all households within the zip codes serving Coral Gables was purchased from Go-Dog Direct based on updated listings from the United States Postal Service. Since some of the zip codes that serve the City of Coral Gables households may also serve addresses that lie outside of the community, the exact geographic location of each housing unit was compared to community boundaries using the most current municipal boundary file. Addresses located outside of the City of Coral Gables boundaries were removed from the list of potential households to survey. Each address identified as being within city boundaries was further identified as being within one of the four areas. From that list, addresses were randomly selected as survey recipients, with multi-family housing units (defined as those with a unit number) sampled at a rate of 5:4 compared to single family housing units.

An individual within each household was selected using the birthday method. The birthday method selects a person within the household by asking the "person whose birthday has most recently passed" to complete the questionnaire. The underlying assumption in this method is that day of birth has no relationship to the way people respond to surveys. This instruction was contained in the introduction of the survey.

Conducting the survey

The 2,700 randomly selected households received mailings beginning on September 21st, 2021 and the survey remained open for eight weeks. For 1,200 households, the first mailing was a postcard inviting the household to participate in the survey. The next mailing contained a cover letter with instructions, the survey questionnaire, and a postage-paid return envelope. The final mailing contained a reminder letter, another survey, and a postage-paid return envelope. For the remaining 1,500 households, the first mailing was a postcard inviting the household to participate, followed one week later by a reminder postcard. All mailings included a web link to give residents the opportunity to respond to the survey online. All follow-up mailings asked those who had not completed the survey to do so and those who had already done so to refrain from completing the survey again.

About 4% of the 2,700 mailed invitations or surveys were returned because the household address was vacant or the postal service was unable to deliver the survey as addressed. Of the remaining 2,583 households that received the invitations to participate, 369 completed the survey, providing an overall response rate of 14%. The response rate was calculated using AAPOR's response rate #2* for mailed surveys of unnamed persons.

It is customary to describe the precision of estimates made from surveys by a "level of confidence" and accompanying "confidence interval" (or margin of error). A traditional level of confidence, and the one used here, is 95%. The 95% confidence interval can be any size and quantifies the sampling error or imprecision of the survey results because some residents' opinions are relied on to estimate all residents' opinions. The margin of error for the City of Coral Gables survey is no greater than plus or minus 5 percentage points around any given percent reported for all respondents (369 completed surveys).

In addition to the randomly selected "probability sample" of households, a link to an online open participation survey was publicized by the City of Coral Gables. The open participation survey was identical to the probability sample survey with two small updates; it included a map at the beginning asking where the respondent lives and a question about where they heard about the survey. The open participation survey was open to all city residents and became available on October 26th, 2021. The survey remained open for three weeks. The data presented in the following tabs exclude the open participation survey data, but a tab at the end provides the complete frequency of responses to questions by the open participation respondents.

Analyzing the data

Responses from mailed surveys were entered into an electronic dataset using a "key and verify" method, where all responses are entered twice and compared to each other. Any discrepancies were resolved in comparison to the original survey form. Range checks as well as other forms of quality control were also performed. Responses from surveys completed on Polco were downloaded and merged with the mailed survey responses.

The demographics of the survey respondents were compared to those found in the 2010 Census and 2019 American Community Survey estimates for adults in the City of Coral Gables. The primary objective of weighting survey data is to make the survey respondents reflective of the larger population of the community. The characteristics used for weighting were age, sex, race, Hispanic origin, housing type, housing tenure, and area. No adjustments were made for design effects. Weights were calculated using an iterative, multiplicative raking model known as the ANES Weighting Algorithm.* The results of the weighting scheme for the probability sample are presented in the following table.

NRC aligns demographic labels with those used by the U.S. Census for reporting purposes, when possible. Some categories (e.g., age, race/Hispanic origin, housing type, and length of residency) are combined into smaller subgroups.

		Unweighted	Weighted	Target*
Age	18-34	5%	24%	32%
	35-54	27%	35%	32%
	55+	68%	41%	37%
Area	Central	27%	24%	24%
	Downtown business district	22%	30%	32%
	North	35%	29%	27%
	South	16%	17%	17%
Hispanic origin	No, not Spanish, Hispanic, or Latino	48%	38%	42%
	Spanish, Hispanic, or Latino	53%	62%	58%
Housing tenure	Own	84%	63%	63%
	Rent	16%	37%	37%
Housing type	Attached	29%	46%	46%
	Detached	71%	54%	54%
Race & Hispanic	Not white alone	59%	66%	65%
origin	White alone, not Hispanic or Latino	41%	34%	35%
Sex	Female	48%	56%	53%
	Male	52%	44%	47%
Sex/age	Female 18-34	3%	15%	16%
	Female 35-54	13%	19%	17%
	Female 55+	32%	22%	20%
	Male 18-34	2%	10%	16%
	Male 35-54	14%	16%	14%
	Male 55+	36%	18%	16%

The survey datasets were analyzed using all or some of a combination of the Statistical Package for the Social Sciences (SPSS), R, Python, and Tableau. For the most part, the percentages presented in the reports represent the "percent positive." The percent positive is the combination of the top two most positive response options (i.e., excellent/good, very safe/somewhat safe, essential/very important, etc.), or, in the case of resident behaviors/participation, the percent positive represents the proportion of respondents indicating "yes" or participating in an activity at least once a month.

On many of the questions in the survey respondents may answer "don't know." The proportion of respondents giving this reply is shown in the full set of responses included in the tab "Complete data". However, these responses have been removed from the analyses presented in the reports. In other words, the tables and graphs display the responses from respondents who had an opinion about a specific item.

Contact

The City of Coral Gables funded this research. Please contact Solanch Lopez of the City of Coral Gables at slopez@coralgables.com if you have any questions about the survey.

Survey Validity

See the Polco Knowledge Base article on survey validity at https://info.polco.us/knowledge/statistical-vali

- * See AAPOR's Standard Definitions for more information at https://www.aapor.org/Publications-Media/AAPOR-Journals/Standard-Definitions.aspx
- * Pasek, J. (2010). ANES Weighting Algorithm. Retrieved from https://web.stanford.edu/group/iriss/cgi-bin/anesrake/resources/RakingDescription.pdf
- * Targets come from the 2010 Census and 2019 American Community Survey

Highlights

Coral Gables residents praise their overall quality of life in the community.

Nearly all residents gave positive ratings to Coral Gables as a place to live (98%), the overall quality of life in the city (94%), and Coral Gables as a place to raise children (92%), all of which were higher than in comparison communities. The overall image or reputation of the city received excellent or good reviews from 9 in 10, much higher than both national and custom benchmarks. Three-quarters of respondents also gave above-average scores to Coral Gables as a place to retire. Further, about 9 in 10 residents said they were likely to recommend living in Coral Gables and planned to remain in the city for the next five years.

The city's economy is strong and highly valued by respondents.

Evaluations for Coral Gables' economy tended to be positive and higher than in peer comparison communities across the nation. About 9 in 10 residents favorably rated the city's overall economic health. A similar percentage gave high marks to Coral Gables as a place to work, which was much higher than benchmark comparisons. About 8 in 10 positively reviewed the overall quality of business and service establishments in the city, and three-quarters of respondents did the same for the variety of such establishments. Employment opportunities (74%), shopping opportunities (71%), and the vibrancy of Coral Gables' downtown/commercial area (71%) also outperformed national and regional comparison communities.

In a survey question unique to Coral Gables, residents were asked to indicate which downtown activities they had participated in during the past six months. Most respondents reported dining at a Coral Gables restaurant (94%) or visiting Miracle Mile (89%). About three-quarters said they had shopped at a local store, and two-thirds had visited a local financial institution downtown. At least half had visited Giralda Plaza (63%) or a Coral Gables medical office (52%), while about one-third reported visiting a local cultural institution, such as a theatre, cinema, or museum.

Residents appreciate many aspects of community design but highlight some potential areas for growth.

About 9 in 10 residents identified the facet of community design as an essential or very important area of focus for the city in the next two years. Most respondents were pleased with their neighborhood as a place to live (94% excellent or good) and the city's overall appearance (89%). Three-quarters gave high marks to the preservation of the historical or cultural character of the community, and two-thirds favorably reviewed the City's code enforcement services. All of these were higher than national and custom benchmark comparisons. However, fewer than half of respondents gave positive reviews to well-planned commercial growth and the variety of housing options in the city. The availability of affordable quality housing was rated lower than in other communities across the nation (17%), indicating a potential area of opportunity for the City.

A strong sense of safety helps make Coral Gables a livable community.

Safety is a priority and a strength for Coral Gables, with most residents rating this facet as being both of high importance and high quality. At least 8 in 10 gave favorable reviews to the overall feeling of safety in Coral Gables, higher than in benchmark comparison communities. Nearly all residents reported feeling very or somewhat safe in in the city's downtown/commercial area during the day (97%) and in their neighborhoods during the day (96%). About 9 in 10 said they felt safe from violent crime, and at least three-quarters said the same for property crime and natural disasters. All safety services on the survey also received favorable reviews from at least 8 in 10 respondents. Residents gave higher-than-average ratings to police services (86% excellent or good), crime prevention (81%), and emergency preparedness (80%).

Facets of livability

Resident perceptions of quality and importance for each of the facets of community livability provide an overview of community strengths and challenges that are useful for planning, budgeting and performance evaluation. The charts below show the proportion of residents who rated the community facets positively for quality and the priority (importance) placed on each. Also displayed is whether local ratings were lower, similar, or higher than communities across the country (the national benchmark).

Please rate each of the following characteristics as they relate to Coral Gables as a whole. (% excellent or good)		vs. benchmark*	
Overall economic health	90%	Higher	
Overall quality of the transportation system	66%	Similar	
Overall design or layout of residential and commercial areas	72%	Similar	
Overall quality of the City utility infrastructure	63%	Similar	
Overall feeling of safety	88%	Higher	
Overall quality of natural environment	91%	Higher	
Overall quality of parks and recreation opportunities	82%	Similar	
Overall health and wellness opportunities	81%	Similar	

Please rate how important, if at all, you think it is for the Coral Gables community to focus on each of the following in the coming two years.

75%

63%

Similar

Similar

(% essential or very important)

Overall opportunities for education, culture, and the arts

Residents' connection and engagement with their community

Overall economic health	89%	Similar
Overall quality of the transportation system	87%	Much higher
Overall design or layout of residential and commercial areas	90%	Much higher
Overall quality of the City utility infrastructure	89%	Higher
Overall feeling of safety	91%	Similar
Overall quality of natural environment	88%	Similar
Overall quality of parks and recreation opportunities	85%	Similar
Overall health and wellness opportunities	71%	Similar
Overall opportunities for education, culture, and the arts	75%	Similar

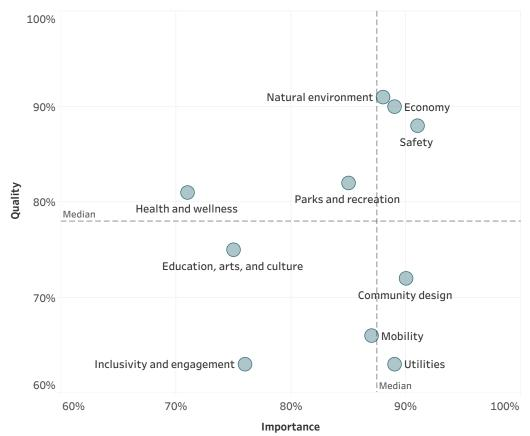
Balancing performance and importance

Every jurisdiction must balance limited resources while meeting resident needs and striving to optimize community livability. To this end, it is helpful to know what aspects of the community are most important to residents and which they perceive as being of higher or lower quality. It is especially helpful to know when a facet of livability is considered of high importance but rated as lower quality, as this should be a top priority to address.

To help guide City staff and officials with decisions on future resource allocation, resident ratings of the importance of services were compared to their ratings of the quality of these services. To identify the services perceived by residents to have relatively lower quality at the same time as relatively higher importance, all services were ranked from highest perceived quality to lowest perceived quality and from highest perceived importance to lowest perceived importance. Some services were in the top half of both lists (higher quality and higher importance); some were in the top half of one list but the bottom half of the other (higher quality and lower importance or lower quality and higher importance); and some services were in the bottom half of both lists.

Services receiving quality ratings of excellent or good by 79% or more of respondents were considered of "higher quality" and those with ratings lower than 79% were considered to be of "lower quality." Services were classified as "more important" if they were rated as essential or very important by 89% or more of respondents. Services were rated as "less important" if they received a rating of less than 89%. This classification uses the median ratings for quality and importance to divide the services in half.

The quadrants in the figure below show which community facets were given higher or lower importance ratings (right-left) and which had higher or lower quality ratings (up-down). Facets of livability falling closer to a diagonal line from the lower left to the upper right are those where performance ratings are more commensurate with resident priorities. Facets scoring closest to the lower right hand corner of the matrix (higher in importance and lower in quality) are those that may warrant further investigation to see if changes to their delivery are necessary to improve their performance. This is the key part of this chart on which to focus. Facets falling in the top left hand corner of the chart (lower in importance but higher in quality) are areas where performance may outscore resident priorities, and may be a consideration for lower resource allocation.

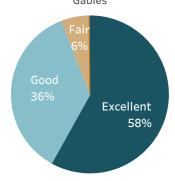


^{*} Comparison to the national benchmark is shown. If no comparison is available, this is left blank.

Quality of life

Measuring community livability starts with assessing the quality of life of those who live there, and ensuring that the community is attractive, accessible, and welcoming to all.

The overall quality of life in Coral Gables



Please rate each of the following aspects of quality of life in Coral Gables. (% excellent or good)

(% excellent of good)		benchmark*
Coral Gables as a place to live	98%	Higher
The overall quality of life	94%	Higher

Please indicate how likely or unlikely you are to do each of the following. (% very or somewhat likely)

Recommend living in Coral Gables to someone who asks	96%	Higher
Remain in Coral Gables for the next five years	94%	Higher

Please rate each of the following in the Coral Gables community. (% excellent or good)

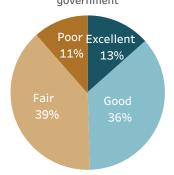
Overall image or reputation	93%	Much higher	
-----------------------------	-----	-------------	--

^{*} Comparison to the national benchmark is shown. If no comparison is available, this is left blank.

Governance

Strong local governments produce results that meet the needs of residents while making the best use of available resources, and are responsive to the present and future needs of the community as a whole.

Overall confidence in Coral Gables government



vs.

Please rate the quality of each of the following services in Coral Gables.

(% excellent or good)	benchmark*	
Overall customer service by Coral Gables employees	81%	Similar
Public information services	75%	Similar

Please rate the following categories of Coral Gables government performance. (% excellent or good)

Treating residents with respect	74%	Similar
The value of services for the taxes paid to Coral Gables	69%	Similar
The overall direction that Coral Gables is taking	61%	Similar
Treating all residents fairly	59%	Similar
Generally acting in the best interest of the community	55%	Similar
Being open and transparent to the public	54%	Similar
Being honest	53%	Similar
The job Coral Gables government does at welcoming resident involvement	50%	Similar
Overall confidence in Coral Gables government	50%	Similar
Informing residents about issues facing the community	49%	Similar

Overall, how would you rate the quality of the services provided by each of the following? (% excellent or good)

The City of Coral Gables	80%	Similar
The Federal Government	49%	Similar

^{*} Comparison to the national benchmark is shown. If no comparison is available, this is left blank.

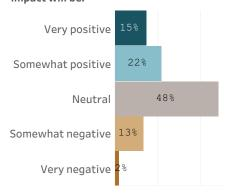
Economy

Local governments work together with private and nonprofit businesses, and with the community at large, to foster sustainable growth, create jobs, and promote a thriving local economy.





What impact, if any, do you think the economy will have on your family income in the next 6 months? Do you think the impact will be:



vs.

Please rate each of the following aspects of quality of life in Coral Gables.

(% excellent or good)

(% excellent or good)		benchmark*
Coral Gables as a place to work	91%	Much higher
Coral Gables as a place to visit	85%	Higher

Please rate each of the following characteristics as they relate to Coral Gables as a whole. (% excellent or good)

90% Higher Overall economic health

Please rate each of the following in the Coral Gables community.

(% excellent or good)

Overall quality of business and service establishments	85%	Higher
Variety of business and service establishments	77%	Higher
Employment opportunities	74%	Much higher
Shopping opportunities	71%	Higher
Vibrancy of downtown/commercial area	71%	Higher
Cost of living	28%	Similar

Please rate the quality of each of the following services in Coral Gables.

(% excellent or good)

What impact, if any, do you think the economy will have on your family income in the next 6 months? Do you think the impact will be:

(% very or somewhat positive)

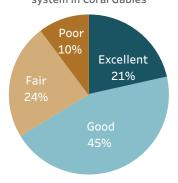
What impact, if any, do you think the economy will have on your family income in the next 6 months? Do you think the impact will be:

^{*} Comparison to the national benchmark is shown. If no comparison is available, this is left blank.

Overall quality of the transportation system in Coral Gables

Mobility

The ease with which residents can move about their communities, whether for commuting, leisure, or recreation, plays a major role in the quality of life for all who live, work, and play in the community.



Please rate each of the following characteristics as they relate to Coral Gables as a whole. (% excellent or good)

vs. benchmark*

Overall quality of the transportation system

66%

Similar

Please also rate each of the following in the Coral Gables community. (% excellent or good)

Ease of walking	69%	Similar
Ease of travel by car	58%	Similar
Ease of travel by bicycle	49%	Similar
Ease of travel by public transportation	43%	Similar
Traffic flow on major streets	39%	Similar
Ease of public parking	36%	Lower

Please indicate whether or not you have done each of the following in the last 12 months. (% yes)

Walked or biked instead of driving	73%	Higher
Carpooled with other adults or children instead of driving alone	41%	Similar
Used public transportation instead of driving	35%	Higher

Please rate the quality of each of the following services in Coral Gables.

(% excellent or good)

Street cleaning	81%	Higher
Trolley or Freebee transit services	81%	Much higher

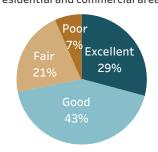
Traffic enforcement	68%	Similar
Street repair	57%	Similar
Street lighting	54%	Similar
Sidewalk maintenance	53%	Similar

 $^{{\}color{blue}*} \ \, \text{Comparison to the national benchmark is shown. If no comparison is available, this is left blank.}$

Overall design or layout of Coral Gables's residential and commercial areas

Community design

A well-designed community enhances the quality of life for its residents by encouraging smart land use and zoning, ensuring that affordable housing is accessible to all, and providing access to parks and other green spaces.



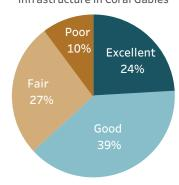
Please rate each of the following aspects of quality of life in Coral Gables. (% excellent or good)		vs. benchmark*
Your neighborhood as a place to live	94%	Higher
Please rate each of the following characteristics as they relate to Coral Gables as (% excellent or good)	a whole.	
Overall design or layout of residential and commercial areas	72%	Similar
Please also rate each of the following in the Coral Gables community. (% excellent or good)		
Overall appearance	89%	Higher
Preservation of the historical or cultural character of the community	79%	Higher
Well-designed neighborhoods	76%	Similar
Public places where people want to spend time	70%	Similar
Well-planned residential growth	60%	Similar
Overall quality of new development	56%	Similar
Well-planned commercial growth	47%	Similar
Variety of housing options	46%	Similar
Availability of affordable quality housing	17%	Lower
Please rate the quality of each of the following services in Coral Gables. (% excellent or good)		
Code enforcement	68%	Higher
Land use, planning and zoning	56%	Similar

 $^{{\}color{blue}*} \ \, \text{Comparison to the national benchmark is shown. If no comparison is available, this is left blank.}$

Utilities

Services such as water, gas, electricity, and internet access play a vital role in ensuring the physical and economic health and well-being of the communities they serve.

Overall quality of the City utility infrastructure in Coral Gables



Please rate the quality of each of the following services in Coral Gables. (% excellent or good)

(% excellent or good)		vs. benchmark*
Garbage collection	83%	Similar
Sanitary sewer services	80%	Similar
Utility billing	75%	Similar
Power (electric) utility	75%	Similar
Storm water management	74%	Similar

Please rate each of the following characteristics as they relate to Coral Gables as a whole. (% excellent or good)

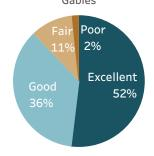
Overall quality of the City utility infrastructure	63%	Similar	
-			

 $^{{}^*\ \}mathsf{Comparison}\ \mathsf{to}\ \mathsf{the}\ \mathsf{national}\ \mathsf{benchmark}\ \mathsf{is}\ \mathsf{shown}.\ \mathsf{If}\ \mathsf{no}\ \mathsf{comparison}\ \mathsf{is}\ \mathsf{available},\ \mathsf{this}\ \mathsf{is}\ \mathsf{left}\ \mathsf{blank}.$

Safety

Public safety is often the most important task facing local governments. All residents should feel safe and secure in their neighborhoods and in the greater community, and providing robust safety-related services is essential to residents' quality of life.

Overall feeling of safety in Coral Gables



Please rate each of the following characteristics as they relate to Coral Gables as a whole.

(% excellent or good)

Overall feeling of safety

888

Higher

Please rate how safe or unsafe you feel:

(% very or somewhat safe)

In Coral Gables's downtown/commercial area during the day	97%	Similar
In your neighborhood during the day	96%	Similar
From violent crime	93%	Similar
From property crime	81%	Similar
From fire, flood, or other natural disaster	78%	Similar

Please rate the quality of each of the following services in Coral Gables. (% excellent or good)

Fire services	96%	Similar
Ambulance or emergency medical services	94%	Similar
Police services	86%	Higher
Fire prevention and education	81%	Similar
Crime prevention	81%	Higher
Emergency preparedness	80%	Higher

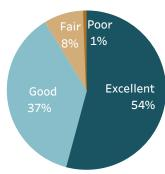
^{*} Comparison to the national benchmark is shown. If no comparison is available, this is left blank.

Natural environment

Recycling

The natural environment plays a vital role in the health and well-being of residents. The natural spaces in which residents live and experience their communities has a direct and profound effect on quality of life.





65%

Similar

Please rate each of the following characteristics as they relate to Coral Gables as a whole. (% excellent or good) benchmark* Higher Overall quality of natural environment Please also rate each of the following in the Coral Gables community. (% excellent or good) 96% Higher Air quality Cleanliness 90% Higher 85% Higher Water resources Please rate the quality of each of the following services in Coral Gables. (% excellent or good) 76% Similar Yard waste pick-up Preservation of natural areas Similar Coral Gables open space 73% Similar

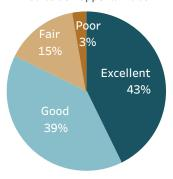
^{*} Comparison to the national benchmark is shown. If no comparison is available, this is left blank.

Parks and recreation

"There are no communities that pride themselves on their quality of life, promote themselves as a desirable location for businesses to relocate, or maintain that they are environmental stewards of their natural resources, without such communities having a robust, active system of parks and recreation programs for public use and enjoyment."

- National Recreation and Park Association

Overall quality of the parks and recreation opportunities



VS.

Please rate each of the following characteristics as they relate to Coral Gables as a whole.

 (% excellent or good)
 benchmark*

 Overall quality of parks and recreation opportunities
 82%

 Similar

Please also rate each of the following in the Coral Gables community. (% excellent or good)

Recreational opportunities	68%	Similar
Fitness opportunities	62%	Similar
Availability of paths and walking trails	60%	Similar

Please rate the quality of each of the following services in Coral Gables. (% excellent or good)

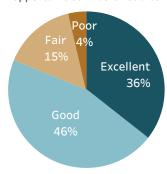
City parks	84%	Similar
Recreation centers or facilities	73%	Similar
Recreation programs or classes	70%	Similar

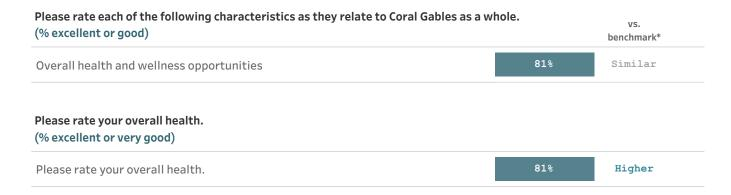
 $^{{}^*\ \}mathsf{Comparison}\ \mathsf{to}\ \mathsf{the}\ \mathsf{national}\ \mathsf{benchmark}\ \mathsf{is}\ \mathsf{shown}.\ \mathsf{If}\ \mathsf{no}\ \mathsf{comparison}\ \mathsf{is}\ \mathsf{available},\ \mathsf{this}\ \mathsf{is}\ \mathsf{left}\ \mathsf{blank}.$

Health and wellness

The characteristics of and amenities available in the communities in which people live has a direct impact on the health and wellness of residents, and thus, on their quality of life overall.

Overall health and wellness opportunities in Coral Gables



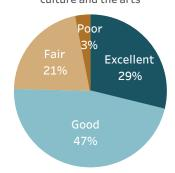


^{*} Comparison to the national benchmark is shown. If no comparison is available, this is left blank.

Overall opportunities for education, culture and the arts

Education, arts, and culture

Participation in the arts, in educational opportunities, and in cultural activities is linked to increased civic engagement, greater social tolerance, and enhanced enjoyment of the local community.



Please rate each of the following characteristics as they relate to Coral Gables as a whole. (% excellent or good)

benchmark*
75% Similar

VS.

Overall opportunities for education, culture, and the arts

Please also rate each of the following in the Coral Gables community. (% excellent or good)

Community support for the arts	72%	Similar
Opportunities to attend special events and festivals	72%	Similar
K-12 education	70%	Similar
Opportunities to attend cultural/arts/music activities	66%	Similar
Adult educational opportunities	61%	Similar

Please rate the quality of each of the following services in Coral Gables. (% excellent or good)

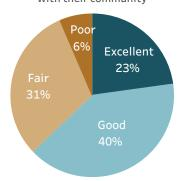
Public library services	85%	Similar
·		

 $^{{}^*\ \}mathsf{Comparison}\ \mathsf{to}\ \mathsf{the}\ \mathsf{national}\ \mathsf{benchmark}\ \mathsf{is}\ \mathsf{shown}.\ \mathsf{If}\ \mathsf{no}\ \mathsf{comparison}\ \mathsf{is}\ \mathsf{available},\ \mathsf{this}\ \mathsf{is}\ \mathsf{left}\ \mathsf{blank}.$

Residents' connection and engagement with their community

Inclusivity and engagement

Inclusivity refers to a cultural and environmental feeling of belonging; residents who feel invited to participate within their communities feel more included, involved, and engaged than those who do not.



VS.

Please rate each of the following aspects of quality of life in Coral Gables. (% excellent or good)

(70 excellent of good)	benchmark*		
Coral Gables as a place to raise children	92%	Higher	
Coral Gables as a place to retire	76%	Higher	
Sense of community	67%	Similar	

Please rate each of the following characteristics as they relate to Coral Gables as a whole. (% excellent or good)

Residents' connection and engagement with their community	63%	Similar	

Please rate the job you feel the Coral Gables community does at each of the following. (% excellent or good)

Making all residents feel welcome	80%	Similar
Valuing/respecting residents from diverse backgrounds	80%	Higher
Attracting people from diverse backgrounds	66%	Similar
Taking care of vulnerable residents	63%	Similar

Please also rate each of the following in the Coral Gables community. (% excellent or good)

Sense of civic/community pride	76%	Similar
Neighborliness of residents	72%	Similar
Opportunities to participate in community matters	67%	Similar

Opportunities to participate in social events and activities	67%	Similar
Opportunities to volunteer	65%	Similar
Openness and acceptance of the community toward people of diverse backgrounds	63%	Similar

^{*} Comparison to the national benchmark is shown. If no comparison is available, this is left blank.

Residents' participation levels

Please indicate whether or not you have done each of the following in the last 12 months. (% yes)

(% yes)		vs. benchmark*
Voted in your most recent local election	72%	Similar
Contacted the City of Coral Gables for help or information	65%	Higher
Watched a local public meeting	26%	Similar
Campaigned or advocated for a local issue, cause, or candidate	24%	Similar
Contacted Coral Gables elected officials to express your opinion	22%	Similar
Attended a local public meeting	19%	Similar
Volunteered your time to some group/activity	15%	Much lower

In general, how many times do you:

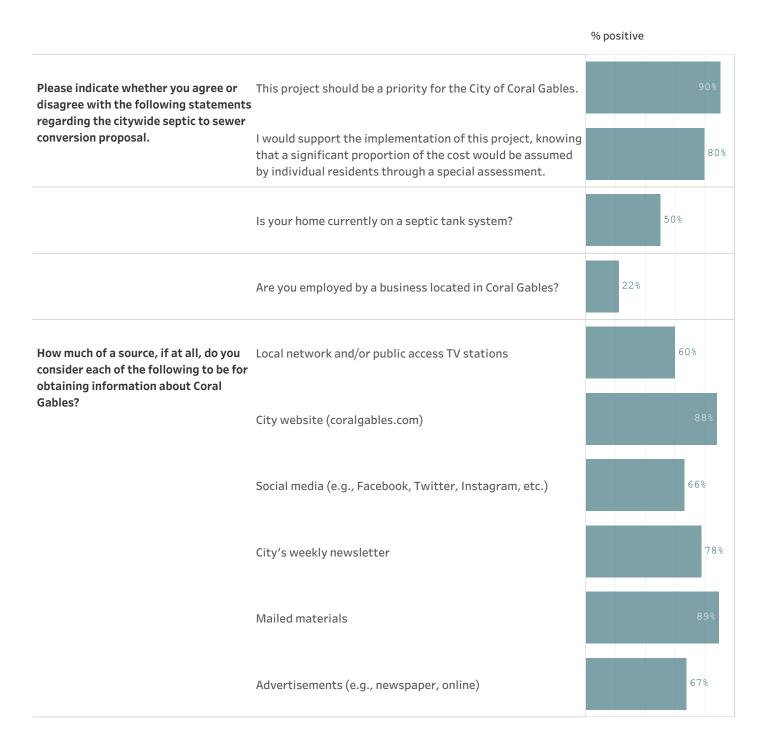
(% a few times a week or more)

Access the internet from your home	99%	Similar
Use or check email	98%	Similar
Access the internet from your cell phone	97%	Similar
Visit social media sites	78%	Similar
Shop online	64%	Similar
Share your opinions online	31%	Similar

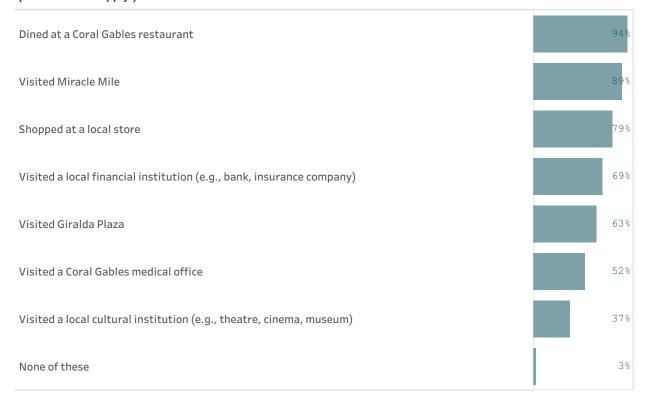
 $^{{\}color{blue}*} \ \, \text{Comparison to the national benchmark is shown. If no comparison is available, this is left blank.}$

Custom questions

Below are the results of each custom question on the survey. The percentage of positive responses (Yes, Strongly/somewhat agree, Major/minor source) is shown for some, while the complete set of responses are show for one.



Please indicate if you have done any of the following activities in the downtown area in the past six months. (Select all that apply.)



National benchmark tables

This table contains the comparisons of Coral Gables's results to those from other communities. The first column shows the comparison of Coral Gables's rating to the benchmark. Coral Gables's results are noted as being "higher", "lower" or "similar" to the benchmark, meaning that the average rating given by Coral Gables residents is statistically similar to or different than the benchmark. The second column is Coral Gables's "percent positive." Most commonly, the percent positive is the combination of the top two most positive response options (i.e., excellent/good). The third column is the rank assigned to Coral Gables's rating among communities where a similar question was asked. The fourth column is the number of communities that asked a similar question. The fifth column shows the percentile for Coral Gables's result -- that is what percent of surveyed communities had a lower rating than Coral Gables.

			% positive	Rank	Number of communities	Percentile
Please rate each of the	Coral Gables as a place to live	Higher	98%	8	382	98
following aspects of quality of life in Coral Gables.	Your neighborhood as a place to live	Higher	94%	7	314	98
dables.	Coral Gables as a place to raise children	Higher	92%	48	383	87
	Coral Gables as a place to work	Much higher	91%	3	366	99
	Coral Gables as a place to visit	Higher	85%	43	308	86
	Coral Gables as a place to retire	Higher	76%	58	368	84
	The overall quality of life	Higher	94%	11	424	97
	Sense of community	Similar	67%	62	316	80
Please rate each of the	Overall economic health	Higher	90%	32	289	89
following characteristics as they relate to Coral	Overall quality of the transportation system	Similar	66%	28	112	75
Gables as a whole.	Overall design or layout of residential and commercial areas	Similar	72%	49	283	83
	Overall quality of the City utility infrastructure	Similar	63%	64	109	42
	Overall feeling of safety	Higher	88%	68	364	81
	Overall quality of natural environment	Higher	91%	27	293	91
	Overall quality of parks and recreation opportunities	Similar	82%	48	114	58
	Overall health and wellness opportunities	Similar	81%	65	284	77
	Overall opportunities for education, culture, and the arts	Similar	75%	77	287	73
	Residents' connection and engagement with their community	Similar	63%	26	110	77
Please indicate how likely	Recommend living in Coral Gables to someone who asks	Higher	96%	17	300	94
or unlikely you are to do each of the following.	Remain in Coral Gables for the next five years	Higher	94%	8	293	97
Please rate how safe or	In your neighborhood during the day	Similar	96%	106	349	69
unsafe you feel:	In Coral Gables's downtown/commercial area during the day	Similar	97%	76	325	76
					26	

Please rate how safe or unsafe you feel:	From property crime	Similar	81%	49	120	60
	From violent crime	Similar	93%	26	120	78
	From fire, flood, or other natural disaster	Similar	78%	76	108	30
Please rate the job you feel the Coral Gables	Making all residents feel welcome	Similar	80%	23	114	80
	Attracting people from diverse backgrounds	Similar	66%	25	112	78
the following.	Valuing/respecting residents from diverse backgrounds	Higher	80%	11	112	91
	Taking care of vulnerable residents	Similar	63%	35	110	69
Please rate each of the following in the Coral	Overall quality of business and service establishments	Higher	85%	27	291	91
Gables community.	Variety of business and service establishments	Higher	77%	15	109	87
	Vibrancy of downtown/commercial area	Higher	71%	53	273	80
	Employment opportunities	Much higher	74%	11	320	96
	Shopping opportunities	Higher	71%	77	306	75
	Cost of living	Similar	28%	216	285	24
	Overall image or reputation	Much higher	93%	10	361	97
Please also rate each of the following in the Coral	Traffic flow on major streets	Similar	39%	240	337	29
Gables community.	Ease of public parking	Lower	36%	220	260	15
	Ease of travel by car	Similar	58%	235	316	25
	Ease of travel by public transportation	Similar	43%	108	266	59
	Ease of travel by bicycle	Similar	49%	198	318	38
	Ease of walking	Similar	69%	123	318	61
	Well-planned residential growth	Similar	60%	51	112	55
	Well-planned commercial growth	Similar	47%	60	112	47
	Well-designed neighborhoods	Similar	76%	22	110	80
	Preservation of the historical or cultural character of the community	Higher	79%	8	108	93
	Public places where people want to spend time	Similar	70%	91	279	67
	Variety of housing options	Similar	46%	181	295	38
	Availability of affordable quality housing	Lower	17%	258	319	19
	Overall quality of new development	Similar	56%	172	312	45
	Overall appearance	Higher	89%	19	350	94
	Cleanliness	Higher	90%	34	320	89
	Waterresources	Higher	85%	13	99	87

Please also rate each of the following in the Coral	Air quality	Higher	96%	19	273	93
Gables community.	Availability of paths and walking trails	Similar	60%	213	323	34
	Fitness opportunities	Similar	62%	194	275	29
	Recreational opportunities	Similar	68%	149	306	51
	Opportunities to attend cultural/arts/music activities	Similar	66%	93	303	69
	Community support for the arts	Similar	72%	27	109	76
	K-12 education	Similar	70%	157	285	45
	Adult educational opportunities	Similar	61%	103	271	62
	Sense of civic/community pride	Similar	76%	17	109	85
	Neighborliness of residents	Similar	72%	67	279	76
	Opportunities to participate in social events and activities	Similar	67%	116	285	59
	Opportunities to attend special events and festivals	Similar	72%	127	292	56
	Opportunities to volunteer	Similar	65%	193	283	32
	Opportunities to participate in community matters	Similar	67%	128	287	55
	Openness and acceptance of the community toward people of diverse \ldots	Similar	63%	97	311	69
	Contacted the City of Coral Gables for help or information	Higher	65%	8	339	97
not you have done each of the following in the last 12 months.	Contacted Coral Gables elected officials to express your opinion	Similar	22%	55	279	80
months.	Attended a local public meeting	Similar	19%	148	280	47
	Watched a local public meeting	Similar	26%	101	259	61
	Volunteered your time to some group/activity	Much lower	15%	280	285	2
	Campaigned or advocated for a local issue, cause, or candidate	Similar	24%	88	268	67
	Voted in your most recent local election	Similar	72%	87	111	22
	Used public transportation instead of driving	Higher	35%	51	249	79
	Carpooled with other adults or children instead of driving alone	Similar	41%	134	274	51
	Walked or biked instead of driving	Higher	73%	41	278	85
Please rate the quality of each of the following	Public information services	Similar	75%	116	305	62
services in Coral Gables.	Economic development	Higher	74%	49	295	83
	Traffic enforcement	Similar	68%	153	365	58
	Street repair	Similar	57%	103	365	72
	Street cleaning	Higher	81%	52	307	83
	Street lighting	Similar	54%	195	347	43

Please rate the quality of each of the following services in Coral Gables.

Please rate the following categories of Coral Gables government performance.

Sidewalk maintenance	Similar	53%	190	312	39
Trolley or Freebee transit services	Much higher	81%	8	258	97
Land use, planning and zoning	Similar	56%	96	308	69
Code enforcement	Higher	68%	29	365	92
Garbage collection	Similar	83%	129	341	62
Sanitary sewer services	Similar	80%	144	310	53
Storm water management	Similar	74%	91	333	72
Power (electric) utility	Similar	75%	142	225	37
Utility billing	Similar	75%	72	261	72
Police services	Higher	86%	47	416	88
Crime prevention	Higher	81%	74	364	79
Ambulance or emergency medical services	Similar	94%	23	325	93
Fire services	Similar	96%	35	358	90
Fire prevention and education	Similar	81%	108	297	63
Emergency preparedness	Higher	80%	20	297	93
Preservation of natural areas	Similar	75%	44	276	84
Coral Gables open space	Similar	73%	49	265	81
Recycling	Similar	65%	267	344	22
Yard waste pick-up	Similar	76%	116	289	60
City parks	Similar	84%	147	323	54
Recreation programs or classes	Similar	70%	163	317	48
Recreation centers or facilities	Similar	73%	111	290	62
Public library services	Similar	85%	189	330	42
Overall customer service by Coral Gables employees	Similar	81%	151	379	60
The value of services for the taxes paid to Coral Gables	Similar	69%	53	386	86
The overall direction that Coral Gables is taking	Similar	61%	161	333	51
The job Coral Gables government does at welcoming resident involvem.	Similar	50%	156	327	52
Overall confidence in Coral Gables government	Similar	50%	140	288	51
Generally acting in the best interest of the community	Similar	55%	159	291	45
Being honest	Similar	53%	168	282	40
Being open and transparent to the public	Similar	54%	64	111	43

Please rate the following categories of Coral Gables	Informing residents about issues facing the community	Similar	49%	67	118	44
government performance.	Treating all residents fairly	Similar	59%	125	288	56
	Treating residents with respect	Similar	74%	42	109	62
Overall, how would you	The City of Coral Gables	Similar	80%	125	382	67
rate the quality of the services provided by each	The Federal Government	Similar	49%	29	272	89
Please rate how important,	Overall economic health	Similar	89%	91	266	66
if at all, you think it is for the Coral Gables community to focus on	Overall quality of the transportation system	Much higher	87%	3	108	98
-	Overall design or layout of residential and commercial areas	Much higher	90%	2	266	99
coming two years.	Overall quality of the City utility infrastructure	Higher	89%	14	107	87
	Overall feeling of safety	Similar	91%	61	266	77
	Overall quality of natural environment	Similar	88%	43	266	84
	Overall quality of parks and recreation opportunities	Similar	85%	10	108	91
	Overall health and wellness opportunities	Similar	71%	187	266	29
	Overall opportunities for education, culture, and the arts	Similar	75%	131	266	50
	Residents' connection and engagement with their community	Similar	76%	133	266	50
	Access the internet from your home	Similar	99%	3	108	98
do you:	Access the internet from your cell phone	Similar	97%	9	108	92
	Visit social media sites	Similar	78%	74	107	31
	Use or check email	Similar	98%	35	108	68
	Share your opinions online	Similar	31%	54	108	50
	Shop online	Similar	64%	18	108	84
	Please rate your overall health.	Higher	81%	3	272	99
	What impact, if any, do you think the economy will have on your family	Similar	36%	63	275	77

Custom benchmark tables

This table contains the comparisons of Coral Gables's results to those from other communities with populations between 30,000-70,000 and a median household income of \$85,000-\$115,000. The first column shows the comparison of Coral Gables's rating to the benchmark. Coral Gables's results are noted as being "higher", "lower" or "similar" to the benchmark, meaning that the average rating given by Coral Gables residents is statistically similar to or different than the benchmark. The second column is Coral Gables's "percent positive." Most commonly, the percent positive is the combination of the top two most positive response options (i.e., excellent/good). The third column is the rank assigned to Coral Gables's rating among communities where a similar question was asked. The fourth column is the number of communities that asked a similar question. The fifth column shows the percentile for Coral Gables's result -- that is what percent of surveyed communities had a lower rating than Coral Gables.

Following aspects of quality of life in Coral Gables as a place to live Coral Gables as a place to raise children Coral Gables as a place to work Coral Gables as a place to work Much higher 91% 1 66 100 Coral Gables as a place to work Much higher 85% 5 55 95 Coral Gables as a place to visit Much higher 76% 9 64 80 The overall quality of life The overall quality of life Please rate each of the following characteristics as they relate to Coral Gables as a whole. Overall design or layout of residential and commercial areas Overall quality of the City utility infrastructure Overall quality of natural environment Overall quality of parks and recreation opportunities Overall quality of parks and recreation opportunities Overall higher 81% 6 52 90 Overall opportunities for education, culture, and the arts Higher 75% 11 52 86				% positive	Rank	Number of communities	Percentile
quality of life in Coral Gables.Your neighborhood as a place to liveHigher94%16110Coral Gables as a place to raise childrenHigher92%36897Coral Gables as a place to workMuch higher91%16610Coral Gables as a place to visitMuch higher85%55593Coral Gables as a place to retireHigher76%96486The overall quality of lifeHigher67%46093Please rate each of the following characteristics as they relate to Coral Gables as a whole.Overall quality of the transportation systemSimilar66%62277Qables as a whole.Overall quality of the City utility infrastructureSimilar66%62277Overall feeling of safetyHigher72%105283Overall quality of natural environmentHigher88%36394Overall quality of parks and recreation opportunitiesSimilar82%92263Overall health and wellness opportunitiesHigher81%65294Overall opportunities for education, culture, and the artsHigher75%115286		Coral Gables as a place to live	Much higher	98%	1	66	100
Coral Gables as a place to raise children Coral Gables as a place to work Coral Gables as a place to work Much higher 91% 1 66 100 Coral Gables as a place to visit Much higher 76% 9 64 80 Coral Gables as a place to retire Higher 76% 9 64 80 The overall quality of life Sense of community Please rate each of the following characteristics as they relate to Coral Gables as a whole. Overall quality of the transportation system Overall quality of the transportation system Overall quality of the City utility infrastructure Overall quality of the City utility infrastructure Similar 66% 6 22 70 Overall quality of natural environment Higher 91% 1 55 100 Overall quality of parks and recreation opportunities Similar 82% 9 22 66 Overall opportunities for education, culture, and the arts Higher 75% 11 52 86	quality of life in Coral	Your neighborhood as a place to live	Higher	94%	1	61	100
Coral Gables as a place to visit Coral Gables as a place to retire The overall quality of life Sense of community Please rate each of the following characteristics as they relate to Coral Gables as a whole. Overall economic health Overall design or layout of residential and commercial areas Overall quality of the City utility infrastructure Overall quality of parks and recreation opportunities Overall quality of parks and recreation, culture, and the arts Higher 75% 10 20 20 20 21 32 33 34 36 36 36 36 36 36 36 36	Gables.	Coral Gables as a place to raise children	Higher	92%	3	68	97
Coral Gables as a place to retire The overall quality of life The overall quality of life Sense of community Please rate each of the following characteristics as they relate to Coral Gables as a whole. Overall quality of the transportation system Overall design or layout of residential and commercial areas Overall quality of the City utility infrastructure Overall quality of natural environment Overall quality of parks and recreation opportunities Overall opportunities for education, culture, and the arts Higher 76% 9 64 8' 818 6 52 96 84 60 99 85 9 64 8' 86 8 9 64 8' 87 9 64 8' 88 9 64 8' 88 9 64 8' 88 9 64 8' 88 9 64 8' 89 64 8' 89 64 8' 89 64 8' 89 64 8' 80 9 64 8' 89 64 8' 80 9 9 64 8' 80 9 9 64 8' 80 9 9 64 8' 80 9 9 64 8' 80 9 9 64 8' 80 9 9 64 8' 80 9 9 64 8' 80 9 9 64 8' 80 9 9 9 9 9 9 9 9 9 9 9 9 9 9 9 9 9 9 9		Coral Gables as a place to work	Much higher	91%	1	66	100
The overall quality of life Sense of community Please rate each of the following characteristics as they relate to Coral Gables as a whole. Overall quality of the transportation system Overall design or layout of residential and commercial areas Overall quality of the City utility infrastructure Overall quality of natural environment Overall quality of parks and recreation opportunities Overall quality of portunities for education, culture, and the arts Higher 94% 1 73 100 94% 6 94% 6 99 1 73 100 94% 1 73 100 94% 6 99 1 55 98 1 55 98 1 52 98 1 55 100 1 52 88 1 55 100 1 52 88 1 55 100 1 55 100 1 56 100 1 57 100 1 58 100 1 5		Coral Gables as a place to visit	Much higher	85%	5	55	92
Sense of community Please rate each of the following characteristics as they relate to Coral Gables as a whole. Overall quality of the transportation system Overall design or layout of residential and commercial areas Overall quality of the City utility infrastructure Overall quality of natural environment Overall quality of parks and recreation opportunities Overall health and wellness opportunities Overall opportunities for education, culture, and the arts Higher 67% 4 60 93 Much higher 90% 2 55 98 Similar 66% 6 22 77 Overall areas Higher 72% 10 52 83 Overall quality of the City utility infrastructure Similar 63% 13 21 42 Overall quality of natural environment Higher 91% 1 55 100 Overall health and wellness opportunities Higher 75% 11 52 86		Coral Gables as a place to retire	Higher	76%	9	64	87
Please rate each of the following characteristics as they relate to Coral Gables as a whole. Overall quality of the transportation system Overall quality of the transportation system Overall quality of the City utility infrastructure Overall quality of the City utility infrastructure Overall quality of natural environment Overall quality of parks and recreation opportunities Overall quality of parks and recreation, culture, and the arts Higher 72		The overall quality of life	Higher	94%	1	73	100
following characteristics as they relate to Coral Gables as a whole. Overall quality of the transportation system Overall design or layout of residential and commercial areas Overall quality of the City utility infrastructure Overall feeling of safety Overall quality of natural environment Overall quality of parks and recreation opportunities Overall health and wellness opportunities Overall opportunities for education, culture, and the arts Overall higher Similar 66% 6 22 77 66% 6 22 77 66% 6 22 77 66% 6 22 77 66% 6 22 77 66% 6 22 77 66% 6 22 77 66% 6 22 77 66% 6 22 77 66% 6 22 77 66% 6 22 77 66% 6 22 67 66% 6 22 77 66% 6 22 67 66% 6 22 77 66% 6 22 67 66% 6 22 77 66% 6 22 67 66% 6 22 77 66% 6 22 67 66% 6 22 77 66% 6 22 67 66% 6 22 77 66% 6 22 67 66% 6 22 77 66% 6 22 77 66% 6 22 77 66% 6 22 77 66% 6 22 77 66% 6 22 77 66% 6 22 77 66% 6 22 77 66% 6 22 77 66% 6 22 77 66% 6 22 77 66% 6 22 77 66% 6 22 77 66% 6 22 77 66% 6 22 77 66% 6 22 77 66% 6 22 77 66% 6 22 77 66% 6 22 77 66% 6 22 67 66% 6 22 77 66% 66%		Sense of community	Higher	67%	4	60	95
Overall quality of the transportation system Overall quality of the transportation system Overall design or layout of residential and commercial areas Higher 72% 10 52 83 Overall quality of the City utility infrastructure Overall feeling of safety Overall quality of natural environment Higher 91% 1 55 100 Overall quality of parks and recreation opportunities Similar 82% 9 22 63 Overall health and wellness opportunities Higher 81% 6 52 90 Overall opportunities for education, culture, and the arts Higher 75% 11 52 80		Overall economic health	Much higher	90%	2	55	98
Overall design or layout of residential and commercial areas Higher 72% 10 52 82 Overall quality of the City utility infrastructure Similar 63% 13 21 42 Overall feeling of safety Higher 88% 3 63 96 Overall quality of natural environment Higher 91% 1 55 106 Overall quality of parks and recreation opportunities Similar 82% 9 22 63 Overall health and wellness opportunities Higher 81% 6 52 96 Overall opportunities for education, culture, and the arts Higher 75% 11 52 86	as they relate to Coral	Overall quality of the transportation system	Similar	66%	6	22	77
Overall feeling of safety Overall quality of natural environment Higher 91% 1 55 100 Overall quality of parks and recreation opportunities Similar 82% 9 22 63 Overall health and wellness opportunities Higher 81% 6 52 90 Overall opportunities for education, culture, and the arts Higher 75% 11 52 80		Overall design or layout of residential and commercial areas	Higher	72%	10	52	82
Overall quality of natural environment Overall quality of parks and recreation opportunities Similar 82% 9 22 63 Overall health and wellness opportunities Higher 81% 6 52 90 Overall opportunities for education, culture, and the arts Higher 75% 11 52 80		Overall quality of the City utility infrastructure	Similar	63%	13	21	42
Overall quality of parks and recreation opportunities Similar 82% 9 22 63 Overall health and wellness opportunities Higher 81% 6 52 90 Overall opportunities for education, culture, and the arts Higher 75% 11 52 80		Overall feeling of safety	Higher	888	3	63	96
Overall health and wellness opportunities Higher 81% 6 52 90 Overall opportunities for education, culture, and the arts Higher 75% 11 52 80		Overall quality of natural environment	Higher	91%	1	55	100
Overall opportunities for education, culture, and the arts Higher 75% 11 52 80		Overall quality of parks and recreation opportunities	Similar	82%	9	22	63
o to an opportunities for causation, can an of an articles		Overall health and wellness opportunities	Higher	81%	6	52	90
		Overall opportunities for education, culture, and the arts	Higher	75%	11	52	80
Residents' connection and engagement with their community Similar 63% 3 21 90		Residents' connection and engagement with their community	Similar	63%	3	21	90
. Isaas manaa non mee,	Please indicate how likely or unlikely you are to do each of the following.	Recommend living in Coral Gables to someone who asks	Higher	96%	2	56	98
		Remain in Coral Gables for the next five years	Higher	94%	1	55	100
	Please rate how safe or unsafe you feel:	In your neighborhood during the day	Similar	96%	8	65	89
		In Coral Gables's downtown/commercial area during the day	Higher	97%	5	61	93

Please rate the joby out for the following in the Coral Gables community does at each of the following in the Coral Gables community does at each of the following. Making all residents feel welcome	Please rate how safe or unsafe you feel:	From property crime	Similar	81%	6	20	75
Please rate the job you feel the Coral Gabbles community does at each of the Coral Gabbles community does at each of the following: Valuing/respecting residents from diverse backgrounds	•	From violent crime	Higher	93%	1	20	100
the Cord Gables community does at each of the following. Attracting people from diverse backgrounds finitude 68% 3 20 18 Audining/respecting residents from diverse backgrounds filipace 80% 4 21 82 Taking care of vulnerable residents Similar 63% 6 20 24 80 Please rate each of the following in the Cord Gables community. Overall quality of business and service establishments filipace 77% 3 21 90 Please rate each of the following in the Cord Gables community. To virtually of business and service establishments filipace 77% 3 21 90 Please also rate each of the following in the Cord Gables community. Shopping opportunities 816 fth 160 50 3 10 10 Please also rate each of the following in the Cord Gables community. Triffic flow on major streets 3 initial 28% 4 63 23 20 28 20 28 20 28 20 20 20 20 20 20 20 20		From fire, flood, or other natural disaster	Similar	78%	14	21	38
community does at each of the following. Attracting people from diverse backgrounds Similar 66% 5 22 81 Please rate ach of the following. Valuing/respecting residents from diverse backgrounds Birth and the following of the following of the following of the following in the Coral Gables community. Overall quality of business and service establishments Flighter of the following of the following of the following in the Coral Gables community. Overall quality of business and service establishments Flighter of the following opportunities Much higher of the following of the following of the following opportunities Higher of the following of the following opportunities 10 <t< td=""><th></th><th>Making all residents feel welcome</th><td>Similar</td><td>80%</td><td>4</td><td>22</td><td>86</td></t<>		Making all residents feel welcome	Similar	80%	4	22	86
National Properties Parish Parish	community does at each of	Attracting people from diverse backgrounds	Similar	66%	5	22	81
Please rate each of the following in the Coral Gables community.	the following.	Valuing/respecting residents from diverse backgrounds	Higher	80%	4	21	85
following in the Coral Gables community. Variety of business and service establishments Higher 71% 3 21 90 Vibrancy of downtown/commercial area Higher 71% 6 52 90 Employment opportunities Much higher 71% 1 6 52 90 Shopping opportunities Higher 71% 1 2 9 81 Cost of living Similar 20% 48 9 12 63 98 Please also rate each of the following in the Coral Gables community. Taffic flow on major streets Similar 30% 49 63 23 Gables community. Ease of public parking Lower 36% 48 53 11 Ease of travel by car Similar 30% 49 63 22 Ease of travel by public parking Similar 43% 27 55 52 Ease of travel by bicycle Similar 43% 27 55 52 Ease of travel by bicycle Similar 40% 38 59 71 Well-planned commercial growth Similar 47% 13		Taking care of vulnerable residents	Similar	63%	6	21	76
Gables community. Variety of business and service establishments Higher 778 3 21 90 Vibrancy of downtown/commercial area Higher 718 6 52 90 Employment opportunities Much higher 748 1 60 100 Shopping opportunities Higher 718 12 59 81 Cost of living Similar 288 48 12 10 98 Please also rate each of the following in the Coral Gables community. Traffic flow on major streets Similar 388 40 93 22 63 98 Please of travel by car Ease of travel by car Similar 38 46 58 22 Ease of travel by public transportation Similar 438 27 55 52 Ease of travel by bubble transportation Similar 498 38 59 37 Ease of travel by public parking Similar 498 38 59 71 Well-planned residential growth Similar		Overall quality of business and service establishments	Higher	85%	2	54	98
Employment opportunities		Variety of business and service establishments	Higher	77%	3	21	90
Shopping opportunities		Vibrancy of downtown/commercial area	Higher	71%	6	52	90
Cost of living Similar 28% 48 54 12		Employment opportunities	Much higher	74%	1	60	100
Overall image or reputation Much higher 93% 2 63 98		Shopping opportunities	Higher	71%	12	59	81
Please also rate each of the following in the Coral Gables community.		Cost of living	Similar	28%	48	54	12
Ease of public parking Lower 36% 48 53 11		Overall image or reputation	Much higher	93%	2	63	98
Gables community. Ease of public parking Lower 36% 48 53 11 Ease of travel by car Similar 58% 46 58 22 Ease of travel by public transportation Similar 43% 27 55 52 Ease of walking Similar 69% 18 59 71 Well-planned residential growth Similar 60% 9 21 61 Well-designed neighborhoods Similar 76% 3 20 90 Preservation of the historical or cultural character of the community Higher 79% 2 20 95 Public places where people want to spend time Similar 70% 11 52 80 Variety of housing options Similar 46% 33 55 41 Availability of affordable quality housing Lower 17% 52 57 10 Overall appearance Much higher 89% 2 62 98 Cleanliness Higher 90%	following in the Coral	Traffic flow on major streets	Similar	39%	49	63	23
Ease of travel by public transportation Similar 43% 27 55 52 Ease of travel by bicycle Similar 69% 18 59 37 Well-planned residential growth Well-planned commercial growth Similar 60% 9 21 61 Well-planned commercial growth Similar 47% 13 21 42 Well-designed neighborhoods Similar 76% 3 20 90 Preservation of the historical or cultural character of the community Higher 79% 2 20 95 Public places where people want to spend time Similar 70% 11 52 80 Variety of housing options Similar 46% 33 55 41 Availability of affordable quality housing Lower 17% 52 57 10 Overall quality of new development Similar 56% 33 60 46 Overall appearance Much higher 89% 2 62 98 Cleanliness Higher 90% 2 60 98 Water resources		Ease of public parking	Lower	36%	48	53	11
Ease of travel by bicycle Similar 49% 38 59 37 Ease of walking Similar 69% 18 59 71 Well-planned residential growth Similar 47% 13 21 42 Well-planned commercial growth Similar 47% 13 21 42 Well-designed neighborhoods Similar 76% 3 20 90 Preservation of the historical or cultural character of the community Higher 79% 2 20 95 Public places where people want to spend time Similar 70% 11 52 80 Variety of housing options Similar 46% 33 55 41 Availability of affordable quality housing Lower 17% 52 57 10 Overall quality of new development Similar 56% 33 60 46 Overall appearance Much higher 89% 2 62 98 Cleanliness Higher 90% 2 60 98 Water resources		Ease of travel by car	Similar	58%	46	58	22
Ease of walking Similar 69% 18 59 71 Well-planned residential growth Similar 60% 9 21 61 Well-planned commercial growth Similar 47% 13 21 42 Well-designed neighborhoods Similar 76% 3 20 90 Preservation of the historical or cultural character of the community Higher 79% 2 20 95 Public places where people want to spend time Similar 70% 11 52 80 Variety of housing options Similar 46% 33 55 41 Availability of affordable quality housing Lower 17% 52 57 10 Overall appearance Much higher 89% 2 62 98 Cleanliness Higher 90% 2 60 98 Water resources Higher 85% 4 19 84		Ease of travel by public transportation	Similar	43%	27	55	52
Well-planned residential growthSimilar60%92161Well-planned commercial growthSimilar47%132142Well-designed neighborhoodsSimilar76%32090Preservation of the historical or cultural character of the communityHigher79%22095Public places where people want to spend timeSimilar70%115280Variety of housing optionsSimilar46%335541Availability of affordable quality housingLower17%525710Overall quality of new developmentSimilar56%336046Overall appearanceMuch higher89%26298CleanlinessHigher90%26098Water resourcesHigher85%41984		Ease of travel by bicycle	Similar	49%	38	59	37
Well-planned commercial growthSimilar47%132142Well-designed neighborhoodsSimilar76%32090Preservation of the historical or cultural character of the communityHigher79%22095Public places where people want to spend timeSimilar70%115280Variety of housing optionsSimilar46%335541Availability of affordable quality housingLower17%525710Overall quality of new developmentSimilar56%336046Overall appearanceMuch higher89%26298CleanlinessHigher90%26098Water resourcesHigher85%41984		Ease of walking	Similar	69%	18	59	71
Well-designed neighborhoodsSimilar76%32090Preservation of the historical or cultural character of the communityHigher79%22095Public places where people want to spend timeSimilar70%115280Variety of housing optionsSimilar46%335541Availability of affordable quality housingLower17%525710Overall quality of new developmentSimilar56%336046Overall appearanceMuch higher89%26298CleanlinessHigher90%26098Water resourcesHigher85%41984		Well-planned residential growth	Similar	60%	9	21	61
Preservation of the historical or cultural character of the community Public places where people want to spend time Similar 70% 11 52 80 Variety of housing options Similar 46% 33 55 41 Availability of affordable quality housing Lower 17% 52 57 10 Overall quality of new development Similar 56% 33 60 46 Overall appearance Much higher 89% 2 62 98 Cleanliness Higher 90% 2 60 98 Water resources Higher 85% 4 19 84		Well-planned commercial growth	Similar	47%	13	21	42
Public places where people want to spend time Similar 70% 11 52 80 Variety of housing options Similar 46% 33 55 41 Availability of affordable quality housing Lower 17% 52 57 10 Overall quality of new development Similar 56% 33 60 46 Overall appearance Much higher 89% 2 62 98 Cleanliness Higher 90% 2 60 98 Water resources Higher 85% 4 19 84		Well-designed neighborhoods	Similar	76%	3	20	90
Variety of housing options Similar 46% 33 55 41 Availability of affordable quality housing Lower 17% 52 57 10 Overall quality of new development Similar 56% 33 60 46 Overall appearance Much higher 89% 2 62 98 Cleanliness Higher 90% 2 60 98 Water resources Higher 85% 4 19 84		Preservation of the historical or cultural character of the community	Higher	79%	2	20	95
Availability of affordable quality housing Lower 17% 52 57 10 Overall quality of new development Similar 56% 33 60 46 Overall appearance Much higher 89% 2 62 98 Cleanliness Higher 90% 2 60 98 Water resources Higher 85% 4 19 84		Public places where people want to spend time	Similar	70%	11	52	80
Overall quality of new development Similar 56% 33 60 46 Overall appearance Much higher 89% 2 62 98 Cleanliness Higher 90% 2 60 98 Water resources Higher 85% 4 19 84		Variety of housing options	Similar	46%	33	55	41
Overall appearance Much higher 89% 2 62 98 Cleanliness Higher 90% 2 60 98 Water resources Higher 85% 4 19 84		Availability of affordable quality housing	Lower	17%	52	57	10
Cleanliness Higher 90% 2 60 98 Water resources Higher 85% 4 19 84		Overall quality of new development	Similar	56%	33	60	46
Water resources Higher 85% 4 19 84		Overall appearance	Much higher	89%	2	62	98
		Cleanliness	Higher	90%	2	60	98
Air quality Higher 96% 1 52 100		Water resources	Higher	85%	4	19	84
		Air quality	Higher	96%	1	52	100

Please also rate each of the following in the Coral	Availability of paths and walking trails	Similar	60%	35	58	41
Gables community.	Fitness opportunities	Similar	62%	30	50	42
	Recreational opportunities	Similar	68%	22	57	63
	Opportunities to attend cultural/arts/music activities	Similar	66%	15	55	74
	Community support for the arts	Higher	72%	3	21	90
	K-12 education	Similar	70%	17	53	69
	Adult educational opportunities	Similar	61%	19	53	66
	Sense of civic/community pride	Higher	76%	2	21	95
	Neighborliness of residents	Higher	72%	3	52	96
	Opportunities to participate in social events and activities	Similar	67%	21	54	62
	Opportunities to attend special events and festivals	Similar	72%	23	55	60
	Opportunities to volunteer	Similar	65%	34	55	40
	Opportunities to participate in community matters	Similar	67%	15	54	74
	Openness and acceptance of the community toward people of diverse	Similar	63%	16	60	75
not you have done each of	Contacted the City of Coral Gables for help or information	Much higher	65%	2	59	98
	Contacted Coral Gables elected officials to express your opinion	Similar	22%	7	52	88
months.	Attended a local public meeting	Similar	19%	18	54	68
	Watched a local public meeting	Similar	26%	13	50	76
	Volunteered your time to some group/activity	Much lower	15%	51	52	3
	Campaigned or advocated for a local issue, cause, or candidate	Similar	24%	19	51	64
	Voted in your most recent local election	Similar	72%	16	22	31
	Used public transportation instead of driving	Higher	35%	11	49	79
	Carpooled with other adults or children instead of driving alone	Similar	41%	29	52	46
	Walked or biked instead of driving	Higher	73%	4	52	94
Please rate the quality of each of the following services in Coral Gables.	Public information services	Similar	75%	19	57	68
	Economic development	Higher	74%	7	55	89
	Traffic enforcement	Similar	68%	20	64	70
	Street repair	Higher	57%	14	64	79
	Street cleaning	Higher	81%	7	57	89
	Street lighting	Similar	54%	32	63	50
	Sidewalk maintenance	Similar	53%	32	57	45
	Trolley or Freebee transit services	Much higher	81%	1	49	100

Please rate the quality of each of the following	Land use, planning and zoning	Similar	56%	22	59	64
services in Coral Gables.	Code enforcement	Higher	68%	3	70	97
	Garbage collection	Similar	83%	26	62	59
	Sanitary sewer services	Similar	80%	24	54	57
	Storm water management	Similar	74%	15	58	75
	Power (electric) utility	Similar	75%	30	44	34
	Utility billing	Similar	75%	8	51	86
	Police services	Higher	86%	1	69	100
	Crime prevention	Higher	81%	4	65	95
	Ambulance or emergency medical services	Higher	94%	1	56	100
	Fire services	Similar	96%	1	61	100
	Fire prevention and education	Similar	81%	10	55	83
	Emergency preparedness	Higher	80%	3	56	96
	Preservation of natural areas	Higher	75%	4	48	93
	Coral Gables open space	Higher	73%	6	48	89
	Recycling	Similar	65%	47	59	22
	Yard waste pick-up	Similar	76%	19	57	68
	City parks	Similar	84%	23	57	61
	Recreation programs or classes	Similar	70%	24	57	59
	Recreation centers or facilities	Similar	73%	21	57	64
	Public library services	Similar	85%	28	58	53
	Overall customer service by Coral Gables employees	Similar	81%	15	65	78
Please rate the following categories of Coral Gables	The value of services for the taxes paid to Coral Gables	Higher	69%	8	67	89
government performance.	The overall direction that Coral Gables is taking	Similar	61%	29	58	51
	The job Coral Gables government does at welcoming resident involvem	Similar	50%	26	58	56
	Overall confidence in Coral Gables government	Similar	50%	20	52	63
	Generally acting in the best interest of the community	Similar	55%	27	53	50
	Being honest	Similar	53%	25	52	53
	Being open and transparent to the public	Similar	54%	10	21	57
	Informing residents about issues facing the community	Similar	49%	11	23	56
	Treating all residents fairly	Similar	59%	14	54	75
	Treating residents with respect	Similar	74%	6	20	75

Overall, how would you	The City of Coral Gables	Similar	80%	16	63	76
rate the quality of the services provided by each	. The Federal Government	Similar	49%	5	51	92
Please rate how important, if at all, you think it is for	, Overall economic health	Similar	89%	19	52	65
the Coral Gables community to focus on each of the following in the	Overall quality of the transportation system	Higher	87%	1	21	100
	Overall design or layout of residential and commercial areas	Higher	90%	1	52	100
coming two years.	Overall quality of the City utility infrastructure	Similar	89%	2	21	95
	Overall feeling of safety	Similar	91%	12	52	78
	Overall quality of natural environment	Similar	88%	2	52	98
	Overall quality of parks and recreation opportunities	Similar	85%	1	21	100
	Overall health and wellness opportunities	Similar	71%	42	52	21
	Overall opportunities for education, culture, and the arts	Similar	75%	31	52	42
	Residents' connection and engagement with their community	Similar	76%	21	52	61
_	s Access the internet from your home	Similar	99%	1	20	100
do you:	Access the internet from your cell phone	Similar	97%	2	20	95
	Visit social media sites	Similar	78%	8	20	65
	Use or check email	Similar	98%	3	20	90
	Share your opinions online	Similar	31%	12	20	45
	Shop online	Higher	64%	1	20	100
	Please rate your overall health.	Higher	81%	1	51	100
	What impact, if any, do you think the economy will have on your family	Higher	36%	7	52	88

Complete set of frequencies

This dashboard contains a complete set of responses to each question on the survey. By default, "Don't know" responses are excluded, but may be added to the table using the response filter to the right. When a table for a question that only permitted a single response does not total to exactly 100%, it is due to the common practice of percentages being rounded to the nearest whole number.

73% Please rate each of the following Coral Gables as a place to live Excellent aspects of quality of life in Coral 24% Gables. Good 3% Fair 71% Your neighborhood as a place to live Excellent Good 23% Fair 4% 2% Poor 62% Excellent Coral Gables as a place to raise children 29% Good 88 Fair Poor 1% 56% Coral Gables as a place to work Excellent 35% Good 9% Fair Poor 0% 50% Coral Gables as a place to visit Excellent 36% Good 12% Fair 2% Poor 41% Coral Gables as a place to retire Excellent 34% Good 20% Fair Poor 4% 58% The overall quality of life Excellent Good 36% Fair 6% 0 응 Poor 33% Sense of community Excellent

Please rate each of the following aspects of quality of life in Coral	Sense of community	Good	35%
Gables.		Fair	28%
		Poor	4%
Please rate each of the following characteristics as they relate to Coral	Overall economic health	Excellent	32%
Gables as a whole.		Good	58%
		Fair	10%
		Poor	0%
	Overall quality of the transportation system	Excellent	21%
		Good	46%
		Fair	24%
		Poor	9%
	Overall design or layout of residential and commercial areas	Excellent	27%
	commercial areas	Good	45%
		Fair	22%
		Poor	6%
	Overall quality of the City utility infrastructure	Excellent	23%
		Good	41%
		Fair	26%
		Poor	10%
	Overall feeling of safety	Excellent	53%
		Good	36%
		Fair	10%
		Poor	2%
	Overall quality of natural environment	Excellent	54%
		Good	38%
		Fair	7%
		Poor	1%
	Overall quality of parks and recreation opportunities	Excellent	43%
		Good	41%
		Fair	14%
		Poor	3%

Please rate each of the following characteristics as they relate to Coral	Overall health and wellness opportunities	Excellent	34%
Gables as a whole.		Good	48%
		Fair	14%
		Poor	3%
	Overall opportunities for education, culture, and the arts	Excellent	27%
		Good	48%
		Fair	22%
		Poor	3%
	Residents' connection and engagement with their community	Excellent	21%
	Community	Good	42%
		Fair	32%
		Poor	5%
Please indicate how likely or unlikely	Recommend living in Coral Gables to someone	Very likely	74%
you are to do each of the following.	who asks	Somewhat likely	22%
		Somewhat unlikely	2%
		Very unlikely	2%
	Remain in Coral Gables for the next five years	Very likely	73%
		Somewhat likely	20%
		Somewhat unlikely	4%
		Very unlikely	2%
Please rate how safe or unsafe you	In your neighborhood during the day	Very safe	81%
feel:		Somewhat safe	15%
		Neither safe nor unsafe	1%
		Somewhat unsafe	1%
		Very unsafe	1%
	In Coral Gables's downtown/commercial area	Very safe	75%
	during the day	Somewhat safe	23%
		Neither safe nor unsafe	2%
		Somewhat unsafe	0%
		Very unsafe	0%
	From property crime	Very safe	42%

Please rate how safe or unsafe you feel:	From property crime	Somewhat safe	39%
		Neither safe nor unsafe	9%
		Somewhat unsafe	8%
		Very unsafe	3%
	From violent crime	Very safe	65%
		Somewhat safe	28%
		Neither safe nor unsafe	5%
		Somewhat unsafe	1%
		Very unsafe	0%
	From fire, flood, or other natural disaster	Very safe	44%
		Somewhat safe	35%
		Neither safe nor unsafe	13%
		Somewhat unsafe	8%
		Very unsafe	0%
Please rate the job you feel the Coral	Making all residents feel welcome	Excellent	28%
Gables community does at each of the following.		Good	53%
		Fair	15%
		Poor	4%
	Attracting people from diverse backgrounds	Excellent	29%
		Good	38%
		Fair	24%
		Poor	9%
	Valuing/respecting residents from diverse backgrounds	Excellent	34%
	backgrounds	Good	48%
		Fair	12%
		Poor	7%
	Taking care of vulnerable residents	Excellent	25%
		Good	39%
		Fair	31%
		Poor	6%
Please rate each of the following in the Coral Gables community.	Overall quality of business and service establishments	Excellent	33%

Please rate each of the following in the Coral Gables community.	Overall quality of business and service establishments	Good	53%
		Fair	12%
		Poor	1%
	Variety of business and service establishments	Excellent	32%
		Good	45%
		Fair	19%
		Poor	3%
	Vibrancy of downtown/commercial area	Excellent	27%
		Good	45%
		Fair	22%
		Poor	7%
	Employment opportunities	Excellent	24%
		Good	49%
		Fair	22%
		Poor	4%
	Shopping opportunities	Excellent	28%
		Good	42%
		Fair	20%
		Poor	9%
	Cost of living	Excellent	6%
		Good	22%
		Fair	48%
		Poor	24%
	Overall image or reputation	Excellent	58%
		Good	36%
		Fair	5%
		Poor	1%
Please also rate each of the following in the Coral Gables community.	Traffic flow on major streets	Excellent	7%
castos confinantej.		Good	31%
		Fair	36%
		Poor	26%

Please also rate each of the following in the Coral Gables community.	Ease of public parking	Excellent	8%
,,,		Good	28%
		Fair	42%
		Poor	22%
	Ease of travel by car	Excellent	11%
		Good	49%
		Fair	33%
		Poor	8%
	Ease of travel by public transportation	Excellent	9%
		Good	35%
		Fair	34%
		Poor	22%
	Ease of travel by bicycle	Excellent	11%
		Good	36%
		Fair	30%
		Poor	22%
	Ease of walking	Excellent	32%
		Good	40%
		Fair	19%
		Poor	9%
	Well-planned residential growth	Excellent	14%
		Good	45%
		Fair	23%
		Poor	18%
	Well-planned commercial growth	Excellent	10%
		Good	36%
		Fair	30%
		Poor	24%
	Well-designed neighborhoods	Excellent	23%
		Good	53%
		Fair	19%

Please also rate each of the following in the Coral Gables community.	Well-designed neighborhoods	Poor	6%
in the coral dubies community.	Preservation of the historical or cultural character	r Excellent	33%
	of the community	Good	46%
		Fair	15%
		Poor	6%
	Public places where people want to spend time	Excellent	27%
		Good	45%
		Fair	23%
		Poor	4 %
	Variety of housing options	Excellent	9%
		Good	39%
		Fair	34%
		Poor	17%
	Availability of affordable quality housing	Excellent	5%
		Good	13%
		Fair	38%
		Poor	44%
	Overall quality of new development	Excellent	16%
		Good	40%
		Fair	25%
		Poor	19%
	Overall appearance	Excellent	55%
		Good	33%
		Fair	10%
		Poor	2%
	Cleanliness	Excellent	51%
		Good	37%
		Fair	8%
		Poor	3%
	Water resources	Excellent	39%
		Good	45%

			_
Please also rate each of the following in the Coral Gables community.	Water resources	Fair	12%
		Poor	4%
	Air quality	Excellent	47%
		Good	48%
		Fair	3%
		Poor	1%
	Availability of paths and walking trails	Excellent	19%
		Good	41%
		Fair	26%
		Poor	14%
	Fitness opportunities	Excellent	21%
		Good	41%
		Fair	28%
		Poor	9%
	Recreational opportunities	Excellent	23%
		Good	46%
		Fair	25%
		Poor	7%
	Opportunities to attend cultural/arts/music activities	Excellent	23%
	activities	Good	42%
		Fair	30%
		Poor	5%
	Community support for the arts	Excellent	22%
		Good	50%
		Fair	23%
		Poor	5%
	K-12 education	Excellent	28%
		Good	42%
		Fair	21%
		Poor	9%
	Adult educational opportunities	Excellent	18%

Please also rate each of the following	Adult educational opportunities	Good	43%
in the Coral Gables community.		Fair	29%
		Poor	9%
	Sense of civic/community pride	Excellent	28%
		Good	49%
		Fair	19%
		Poor	4%
	Neighborliness of residents	Excellent	28%
		Good	45%
		Fair	19%
		Poor	8%
	Opportunities to participate in social events and	Excellent	17%
	activities	Good	50%
		Fair	26%
		Poor	7%
	Opportunities to attend special events and	Excellent	19%
	festivals	Good	53%
		Fair	24%
		Poor	5%
	Opportunities to volunteer	Excellent	15%
		Good	48%
		Fair	29%
		Poor	7%
	Opportunities to participate in community matters	Excellent	15%
		Good	55%
		Fair	24%
		Poor	7%
	Openness and acceptance of the community toward people of diverse backgrounds	Excellent	21%
	•	Good	43%
		Fair	27%
		Poor	8%

Rate 12 months.	Please indicate whether or not you have done each of the following in the	Contacted the City of Coral Gables for help or information	No	35%
Attended a local public meeting No			Yes	65%
Attended a local public meeting No			No	79%
Value Valu			Yes	21%
Watched a local public meeting No 74b Yes 26b Volunteered your time to some group/activity No 36c Ves 144 Campaigned or advocated for a local issue, cause, No or candidate Yes 27c Voted in your most recent local election No 27c Ves 71a Used public transportation instead of driving No 44b Ves 41a Ves 41a Walked or biked instead of driving No 25c Ves 75c 41a Ves 75c		Attended a local public meeting	No	80%
Ves			Yes	20%
Volunteered your time to some group/activity No Yes 148 Campaigned or advocated for a local issue, cause, or candidate Ves 228 Voted in your most recent local election No 293 Yes 714 Used public transportation instead of driving No 644 Yes 365 Carpooled with other adults or children instead of No driving alone Ves 414 Walked or biked instead of driving No 256 Yes 758 Please rate the quality of each of the following services in Coral Gables. Public information services Good 583 Fair 184 Fair 195 Foor 78 Foo		Watched a local public meeting	No	74%
Campaigned or advocated for a local issue, cause, No or candidate			Yes	26%
Campaigned or advocated for a local issue, cause, No or candidate Yes 224 Voted in your most recent local election Yes 718 Used public transportation instead of driving Ves 366 Carpooled with other adults or children instead of No driving alone Yes 418 Walked or biked instead of driving No 258 Yes 758 Please rate the quality of each of the following services in Coral Gables. Public information services Excellent 128 Poor 78 Traffic enforcement Excellent Excellent 208 Traffic enforcement Excellent Excellent 208 503		Volunteered your time to some group/activity	No	86%
Voted in your most recent local election No 298 Ves 718 Used public transportation instead of driving No 648 Carpooled with other adults or children instead of No 649 driving alone Yes 418 Walked or biked instead of driving No 258 Walked or biked instead of driving No 258 Yes 758 Please rate the quality of each of the following services in Coral Gables. Fair 188 Poor 78 Economic development Excellent 188 Good 598 Fair 198 Poor 78 Traffic enforcement Excellent 208 Fair 208 Fai			Yes	14%
Ves			No	78%
Ves		or candidate	Yes	22%
Used public transportation instead of driving No Yes 368 Carpooled with other adults or children instead of No driving alone Yes 418 Walked or biked instead of driving No 258 Yes 758 Please rate the quality of each of the following services in Coral Gables. Public information services Excellent 178 Good 588 Fair 188 Poor 78 Economic development Excellent 198 Good 578 Fair 198 Foor 78 Traffic enforcement Excellent 208 Food 508		Voted in your most recent local election	No	29%
Carpooled with other adults or children instead of No driving alone Yes Walked or biked instead of driving No 25% Yes 75% Please rate the quality of each of the following services in Coral Gables. Public information services Good 58% Fair Poor 7% Economic development Excellent Good 57% Fair 19% Poor 7% Traffic enforcement Excellent Good 50%			Yes	71%
Carpooled with other adults or children instead of No driving alone Yes 41a Walked or biked instead of driving No 25a Yes 758 Please rate the quality of each of the following services in Coral Gables. Fair Economic development Economic development Excellent Good 57a Fair 19a Poor 7a Traffic enforcement Excellent Good 50a 50a		Used public transportation instead of driving	No	64%
Malked or biked instead of driving No 25%			Yes	36%
Walked or biked instead of driving No 25% Yes 75% Please rate the quality of each of the following services in Coral Gables. Public information services Excellent 7% Good 5% Fair 18% Poor 7% Economic development Excellent Good 57% Fair 19% Poor 7% Traffic enforcement Excellent Good 50%			No	59%
Please rate the quality of each of the following services in Coral Gables. Public information services Excellent Good Fair Poor 7% Economic development Excellent Good 57% Fair 18% Poor 7% Fair 19% Poor 7% Foor 7% Traffic enforcement Excellent Good 50%		unving alone	Yes	41%
Please rate the quality of each of the following services in Coral Gables. Public information services Good Fair Poor Food 588 Fair Good 578 Fair 198 Poor Traffic enforcement Excellent Good 508		Walked or biked instead of driving	No	25%
Fair Poor Food Fair Fair 18% Food Fair 18% Food Traffic enforcement Facellent Food Food Food Food Food Food Food Foo			Yes	75%
Fair		Public information services	Excellent	17%
Poor 7% Economic development Excellent 18% Good 57% Fair 19% Poor 7% Traffic enforcement Excellent 20% Good 50%	Tollowing services in Coral Gables.		Good	58%
Economic development Excellent 18% Good 57% Fair 19% Poor 7% Traffic enforcement Excellent 20% Good 50%			Fair	18%
Good Fair Poor 7% Traffic enforcement Excellent Good 57% 50%			Poor	7%
Fair Poor Traffic enforcement Excellent Good 50%		Economic development	Excellent	18%
Poor 7% Traffic enforcement Excellent 20% Good 50%			Good	57%
Traffic enforcement Excellent 20% Good 50%			Fair	19%
Good 50%			Poor	7%
		Traffic enforcement	Excellent	20%
Fair 18%			Good	50%
			Fair	18%

Please rate the quality of each of the following services in Coral Gables.	Traffic enforcement	Poor	12%
	Street repair	Excellent	17%
		Good	40%
		Fair	30%
		Poor	13%
	Street cleaning	Excellent	28%
		Good	52%
		Fair	13%
		Poor	7%
	Street lighting	Excellent	20%
		Good	34%
		Fair	35%
		Poor	11%
	Sidewalk maintenance	Excellent	17%
		Good	35%
		Fair	26%
		Poor	22%
	Trolley or Freebee transit services	Excellent	39%
		Good	42%
		Fair	13%
		Poor	6%
	Land use, planning and zoning	Excellent	14%
		Good	40%
		Fair	25%
		Poor	21%
	Code enforcement	Excellent	23%
		Good	45%

Garbage collection

Fair

Poor

Good

Excellent

21%

11%

45%

37%

Please rate the quality of each of the	Garbage collection	Fair	11%
following services in Coral Gables.		Poor	7%
	Sanitary sewer services	Excellent	34%
		Good	46%
		Fair	11%
		Poor	9%
	Storm water management	Excellent	29%
		Good	44%
		Fair	16%
		Poor	10%
	Power (electric) utility	Excellent	29%
		Good	45%
		Fair	18%
		Poor	7%
	Utility billing	Excellent	26%
		Good	48%
		Fair	23%
		Poor	3%
	Police services	Excellent	57%
		Good	31%
		Fair	7%
		Poor	5%
	Crime prevention	Excellent	39%
		Good	42%
		Fair	13%
		Poor	6%
	Ambulance or emergency medical services	Excellent	63%
		Good	33%
		Fair	4%
		Poor	0%
	Fire services	Excellent	63%

E C	Tire services Tire prevention and education Time prevention and education	Good Fair Poor Excellent Good Fair Poor Excellent Good Fair Poor Excellent Good Fair Poor Excellent Good Fair Poor Excellent Good Fair Excellent Good Fair Foor	34% 4% 0% 41% 41% 41% 34% 46% 14% 5% 30% 45% 18% 7%
Fi	emergency preparedness Preservation of natural areas	Poor Excellent Good Fair Poor Excellent Good Fair Poor Excellent Good Fair Poor Excellent Good Fair Poor	0% 41% 41% 41% 13% 5% 34% 46% 14% 5% 30% 45% 18%
E C	emergency preparedness Preservation of natural areas	Excellent Good Fair Poor Excellent Good Fair Poor Excellent Good Fair Poor Excellent Good Fair Poor	41% 41% 41% 13% 5% 34% 46% 14% 5% 30% 45% 18%
E C	emergency preparedness Preservation of natural areas	Good Fair Poor Excellent Good Fair Poor Excellent Good Fair Poor Excellent Good Fair	41% 13% 5% 34% 46% 14% 5% 30% 45% 18%
P	Preservation of natural areas	Fair Poor Excellent Good Fair Poor Excellent Good Fair Poor	13% 5% 34% 46% 14% 5% 30% 45% 18%
P	Preservation of natural areas	Poor Excellent Good Fair Poor Excellent Good Fair Poor	5% 34% 46% 14% 5% 30% 45% 18%
P	Preservation of natural areas	Excellent Good Fair Poor Excellent Good Fair	34% 46% 14% 5% 30% 45% 18%
P	Preservation of natural areas	Good Fair Poor Excellent Good Fair Poor	46% 14% 5% 30% 45% 18%
Co		Fair Poor Excellent Good Fair Poor	14% 5% 30% 45% 18%
Co		Poor Excellent Good Fair Poor	5% 30% 45% 18% 7%
Co		Excellent Good Fair Poor	30% 45% 18% 7%
Co		Good Fair Poor	45% 18% 7%
	Coral Gables open space	Fair Poor	18%
	oral Gables open space	Poor	7%
	Oral Gables open space		
	oral Gables open space	Excellent	30%
R			
R		Good	43%
R		Fair	20%
R		Poor	7%
	Recycling	Excellent	24%
		Good	40%
		Fair	22%
		Poor	14%
Y	ard waste pick-up	Excellent	40%
		Good	36%
		Fair	15%
		Poor	10%
C	ity parks	Excellent	32%
		Good	52%
		Fair	13%
		Poor	3%

Please rate the quality of each of the following services in Coral Gables. Recreation programs or classes Excellent Recreation centers or facilities Excellent Recreation centers or facilities Excellent Poor Fair Poor Poor Public library services Excellent Good Fair Poor Poor Overall customer service by Coral Gables employees Excellent Good Fair Poor Poor Please rate the following categories of Coral Gables government performance. The value of services for the taxes paid to Coral Excellent Good Fair Poor The overall direction that Coral Gables is taking very comment does at welcoming resident involvement Excellent Good Fair Poor Poor Poor Poor The job Coral Gables government does at welcoming resident involvement Excellent Good Fair Poor Poor Poor Poor	Recreation programs or classes Good Fair Poor Recreation centers or facilities Excellent Good Fair Poor Public library services Excellent Good Fair Poor Decreal customer service by Coral Gables Excellent Poor Cas Poor As Fair Poor As Fair Poor As Fair Poor As The value of services for the taxes paid to Coral Gables Good Fair Poor As Fair Poor The overall direction that Coral Gables is taking Excellent Good Fair Poor As Fair Poor As Fair Poor As Fair Poor The job Coral Gables government does at welcoming resident involvement Good Fair Poor The job Coral Gables government does at welcoming resident involvement Good Poor Tas Fair Poor The job Coral Gables government does at welcoming resident involvement Good Pair Poor The job Coral Gables government does at welcoming resident involvement Good Poor The job Coral Gables government does at welcoming resident involvement Good Poor The job Coral Gables government does at welcoming resident involvement Good Poor The job Coral Gables government does at welcoming resident involvement Good Poor The job Coral Gables government does at welcoming resident involvement Good Poor The job Coral Gables government does at welcoming resident involvement Good Poor The job Coral Gables government does at welcoming resident involvement Coral Gables government does at welcoming resident involvement Good Poor The job Coral Gables government does at welcoming resident involvement Good Poor The job Coral Gables government does at welcoming resident involvement Facellent Excellent Poor The job Coral Gables government does at welcoming resident involvement Facellent Excellent The job Coral Gables government does at welcoming resident involvement Facellent Excellent Facellent Facellent Poor The job Coral Gables government does at welcoming resident involvement Fac					
Recreation centers or facilities Recreation centers or facilities Excellent Good Fair Poor Public library services Excellent Good Fair Poor Overall customer service by Coral Gables employees Good Fair Poor Pease rate the following categories of Coral Gables government Fair Poor The overall direction that Coral Gables is taking Fair Poor The overall direction that Coral Gables is taking Fair Poor The job Coral Gables government does at welcoming resident involvement Good Fair Poor The job Coral Gables government does at welcoming resident involvement Good Fair Poor The poor The job Coral Gables government does at welcoming resident involvement Good Fair Poor The job Coral Gables government does at welcoming resident involvement Good Fair Poor The poor The job Coral Gables government does at welcoming resident involvement Fair Poor Overall confidence in Coral Gables government Fair Poor	Fair 268 Poor 58 Recreation centers or facilities Excellent 266 Good 466 Fair 228 Poor 58 Public library services Excellent 348 Good 528 Fair 128 Poor 28 Overall customer service by Coral Gables Excellent 293 employees Good 548 Fair 128 Poor 48 Fair 128 Poor 48 Fair 128 Poor 48 Fair 128 Poor 48 Fair 124 Poor 48 The value of services for the taxes paid to Coral Good 533 Fair 233 Poor 88 The overall direction that Coral Gables is taking Excellent Good 466 Fair 248 Poor 168 Good 338 Fair 248 Poor 168 Overall confidence in Coral Gables government Good 338 Fair 248 Poor 168 Overall confidence in Coral Gables government Excellent 128 Good 338 Fair 248 Poor 168 Overall confidence in Coral Gables government Excellent 128 Good 378		Recreation programs or classes	Excellent	23	1%
Recreation centers or facilities Fair Poor Public library services Excellent Good Fair Poor Overall customer service by Coral Gables Excellent Good Fair Poor Please rate the following categories of Coral Gables government performance. Flease rate the following categories of Coral Gables government Fair Poor The value of services for the taxes paid to Coral Gables Good Fair Poor The overall direction that Coral Gables is taking Excellent Good Fair Poor The job Coral Gables government does at welcoming resident involvement Good Fair Poor Overall confidence in Coral Gables government Excellent Fair Poor	Recreation centers or facilities Excellent Good Good Good Fair Poor Fob Public library services Excellent Good Fair Poor Overall customer service by Coral Gables Excellent Good Fair Poor The value of services for the taxes paid to Coral Gables Good Fair Foor Foor Foor Foor Foor Foor Foor Fo	-		Good	49	9%
Recreation centers or facilities Fair Poor Public library services Excellent Good Fair Poor Overall customer service by Coral Gables employees Good Fair Poor The value of services for the taxes paid to Coral Gables government performance. The value of services for the taxes paid to Coral Gables Good Fair Poor The overall direction that Coral Gables is taking Good Fair Poor The job Coral Gables government does at welcoming resident involvement Good Fair Poor Overall confidence in Coral Gables government Foor	Recreation centers or facilities Good Good 468 Fair 228 Poor 58 Public library services Excellent Good 528 Fair Poor 28 Overall customer service by Coral Gables employees Good 548 Fair 128 Poor 48 The value of services for the taxes paid to Coral Gables Good 538 Fair 238 Poor 48 The overall direction that Coral Gables is taking Fair 600d 600d 6338 Fair 600d 600d 6338 Fair 600d 600d 6338 Fair 600d 6338 Fair 600d 600d 6338 Fair 600d			Fair	26	6%
Please rate the following categories of Coral Gables government performance. Please rate the following categories of Coral Gables government performance. The value of services for the taxes paid to Coral Gables (Good Fair Poor Poor Poor Poor Poor Poor Poor Po	Good 468 Fair 228 Poor 58 Public library services Excellent 348 Good 528 Fair 128 Poor 28 Overall customer service by Coral Gables Excellent Good 548 Fair 128 Poor 48 Fair 128 Fair 138 Fair 148 Fair 158 Fair 168 Fair 16			Poor		5%
Please rate the following categories of Coral Gables government performance. The value of services for the taxes paid to Coral Gables (Good Fair Poor Poor Poor Poor Poor Poor Poor Po	Public library services Excellent Good Fair Poor Overall customer service by Coral Gables employees Good Fair Poor Coed Fair Poor Good Fair Poor Ab Fair Poor Ab Fair Poor Ab Fair Poor Ab Fair Poor Ab Fair Poor Ab Fair Ab Ab Fair Ab		Recreation centers or facilities	Excellent	26	 6%
Public library services Public library services Excellent Good Fair Poor Overall customer service by Coral Gables employees Good Fair Poor Please rate the following categories of Coral Gables government performance. The value of services for the taxes paid to Coral Gables Good Fair Poor The overall direction that Coral Gables is taking Excellent Good Fair Poor The job Coral Gables government does at welcoming resident involvement Good Fair Poor Overall customer service by Coral Gables government does at welcoming resident involvement Good Fair Poor The job Coral Gables government does at welcoming resident involvement Good Fair Poor The job Coral Gables government does at welcoming resident involvement Good Fair Poor	Public library services Excellent Good Fair Poor Overall customer service by Coral Gables employees Good Fair Poor As The value of services for the taxes paid to Coral Gables Good Fair Poor The overall direction that Coral Gables is taking Fair Poor The job Coral Gables government does at welcoming resident involvement Good The job Coral Gables government does at welcoming resident involvement Good Toverall confidence in Coral Gables government Excellent Good Tair Poor The job Coral Gables government does at welcoming resident involvement Good The job Coral Gables government does at Excellent Good The job Coral Gables government does at Excellent Good The job Coral Gables government does at Excellent Good The job Coral Gables government does at Excellent Good The job Coral Gables government does at Excellent Good The job Coral Gables government does at Excellent Good The job Coral Gables government does at Excellent Good The job Coral Gables government does at Excellent Good The job Coral Gables government does at Excellent Good The job Coral Gables government Excellent Good The job Coral Gables gove			Good	4 6	6%
Public library services Fair	Public library services Good 528 Fair 128 Poor 28 Overall customer service by Coral Gables employees Good 548 Fair 128 Poor 48 Fair 128 Poor 48 Fair 238 Fair 238 Fair 238 Fair 248 Poor 86 The overall direction that Coral Gables is taking Excellent Good 468 Fair 248 Poor 168 The job Coral Gables government does at welcoming resident involvement Good 338 Fair 248 Poor 168 Overall confidence in Coral Gables government Excellent Good 378 Door 168 Door 168			Fair	22	2%
Please rate the following categories of Coral Gables government performance. The value of services for the taxes paid to Coral Gables Good Fair Poor The overall direction that Coral Gables is taking Fair Poor The job Coral Gables government does at welcoming resident involvement Fair Poor The job Coral Gables government does at welcoming resident involvement Good Fair Poor The job Coral Gables government does at welcoming resident involvement Good Fair Poor The job Coral Gables government does at welcoming resident involvement Good Fair Poor The job Coral Gables government does at welcoming resident involvement Good Fair Poor	Good 52% Fair 128 Poor 28 Overall customer service by Coral Gables employees Good 548 Fair 128 Fair 128 Foor 48 Fair 128 Foor 48 Fair 128 Poor 48 Fair 128 Fair 138 Fair 138 Fair 148			Poor		5%
Please rate the following categories of Coral Gables government performance. The value of services for the taxes paid to Coral Good Fair Poor The overall direction that Coral Gables is taking Fair Poor The overall direction that Coral Gables is taking Fair Poor The job Coral Gables government does at welcoming resident involvement Good Fair Poor The job Coral Gables government does at welcoming resident involvement Good Fair Poor The job Coral Gables government does at welcoming resident involvement Good Fair Poor Overall confidence in Coral Gables government Excellent Excellent Fair Poor	Fair 12% Poor 2% Overall customer service by Coral Gables employees Good 54% Fair 12% Poor 4% Fair 12% Poor 4% Fair 23% Fair 23% Fair 23% Fair 23% Fair 23% Fair 23% Fair 34% Poor 8% The overall direction that Coral Gables is taking Excellent Good 46% Fair 24% Poor 8% The job Coral Gables government does at welcoming resident involvement Good 33% Fair 34% Poor 16% Overall confidence in Coral Gables government Excellent 13% Good 37%		Public library services	Excellent	34	4%
Please rate the following categories of Coral Gables government performance. The value of services for the taxes paid to Coral Good Fair Poor The overall direction that Coral Gables is taking Fair Poor The job Coral Gables government does at welcoming resident involvement Good Fair Poor The job Coral Gables government does at welcoming resident involvement Good Fair Poor The job Coral Gables government does at welcoming resident involvement Good Fair Poor The job Coral Gables government does at welcoming resident involvement Fair Poor Overall confidence in Coral Gables government Excellent	Poor 28 Overall customer service by Coral Gables employees			Good	52	2%
Overall customer service by Coral Gables employees Fair Poor Please rate the following categories of Coral Gables government performance. The value of services for the taxes paid to Coral Gables Good Fair Poor The overall direction that Coral Gables is taking Good Fair Poor The job Coral Gables government does at welcoming resident involvement Good Fair Poor The job Coral Gables government does at welcoming resident involvement Good Fair Poor The job Coral Gables government does at welcoming resident involvement Good Fair Poor The job Coral Gables government does at welcoming resident involvement Good Fair Poor Overall confidence in Coral Gables government Excellent	Overall customer service by Coral Gables employees Good Fair Poor The value of services for the taxes paid to Coral Gables Good Fair Poor The overall direction that Coral Gables is taking Fair Good Fair Poor The job Coral Gables government does at welcoming resident involvement Good The job Coral Gables government does at welcoming resident involvement Good The job Coral Gables government does at welcoming resident involvement Good The job Coral Gables government does at welcoming resident involvement Good The job Coral Gables government does at Excellent Good The job Coral Gables government does at welcoming resident involvement Good The job Coral Gables government does at welcoming resident involvement Good The job Coral Gables government does at welcoming resident involvement Good The job Coral Gables government does at welcoming resident involvement Good The job Coral Gables government does at welcoming resident involvement Good The job Coral Gables government does at welcoming resident involvement Good The job Coral Gables government does at welcoming resident involvement Good The job Coral Gables government does at welcoming resident involvement Good The job Coral Gables government does at welcoming resident involvement Good The job Coral Gables government does at welcoming resident involvement Good The job Coral Gables government does at welcoming resident involvement Good The job Coral Gables government does at welcoming resident involvement Good The job Coral Gables government does at welcoming resident involvement Good The job Coral Gables government does at welcoming resident involvement			Fair	12	2%
Please rate the following categories of Coral Gables government performance. The value of services for the taxes paid to Coral Good Fair Poor The overall direction that Coral Gables is taking Fair Poor The job Coral Gables government does at welcoming resident involvement Welcoming resident involvement Overall confidence in Coral Gables government Excellent Fair Poor Fair Poor Fair Poor	employees Good Fair Poor 48 The value of services for the taxes paid to Coral Gables Good Fair Poor Fair 23% Fair Poor 88 The overall direction that Coral Gables is taking Fair Good Fair Poor 16% Fair Poor 16% Overall confidence in Coral Gables government Good 33% Fair Poor 16% Overall confidence in Coral Gables government Excellent Good 33% Fair Poor 16% Overall confidence in Coral Gables government Excellent Good 37%			Poor	2	2%
Please rate the following categories of Coral Gables government performance. The value of services for the taxes paid to Coral Gables Good Fair Poor The overall direction that Coral Gables is taking Fair Poor The job Coral Gables government does at welcoming resident involvement Good Fair Poor The job Coral Gables government does at welcoming resident involvement Good Fair Poor Overall confidence in Coral Gables government Excellent Excellent Good	Fair Poor The value of services for the taxes paid to Coral Excellent Gables Good Fair Poor The overall direction that Coral Gables is taking Fair Poor The job Coral Gables government does at welcoming resident involvement Good Fair Poor The job Coral Gables government does at welcoming resident involvement Good The job Coral Gables government does at Excellent Good The job Coral Gables government does at Excellent Good The job Coral Gables government Excellent Good			Excellent	29	9%
Please rate the following categories of Coral Gables government performance. The value of services for the taxes paid to Coral Good Fair Poor The overall direction that Coral Gables is taking Excellent Good Fair Poor The job Coral Gables government does at welcoming resident involvement Good Fair Poor Overall confidence in Coral Gables government Excellent	Poor 4% The value of services for the taxes paid to Coral Gables Fair Poor 8% The overall direction that Coral Gables is taking Excellent Good 46% Fair 24% Poor 16% The job Coral Gables government does at welcoming resident involvement Good 33% Fair 24% Poor 16% Overall confidence in Coral Gables government Excellent 13% Good 37%		employees	Good	54	4%
Please rate the following categories of Coral Gables government performance. The value of services for the taxes paid to Coral Good Good Fair Poor The overall direction that Coral Gables is taking Fair Poor The job Coral Gables government does at welcoming resident involvement Good Fair Poor Overall confidence in Coral Gables government Excellent Excellent Good Fair Poor	The value of services for the taxes paid to Coral Gables The overall direction that Coral Gables is taking Excellent Good Fair Poor The job Coral Gables government does at welcoming resident involvement Good The job Coral Gables government Excellent Good The job Coral Gables government Excellent Good The job Coral Gables government Excellent Good 338 Fair Poor 168 Overall confidence in Coral Gables government Excellent 138 Good 378			Fair	12	2%
of Coral Gables government performance. Gables Fair Poor The overall direction that Coral Gables is taking Excellent Good Fair Poor The job Coral Gables government does at welcoming resident involvement Good Fair Poor Overall confidence in Coral Gables government Excellent	Gables Good Fair Poor 8% The overall direction that Coral Gables is taking Fair Good Fair Poor 16% The job Coral Gables government does at welcoming resident involvement Good Fair Poor 16% Overall confidence in Coral Gables government Excellent Good 33% Fair Poor 16% Overall confidence in Coral Gables government Excellent 13% Good 37%			Poor	4	4%
Performance. Fair Poor The overall direction that Coral Gables is taking Good Fair Poor The job Coral Gables government does at welcoming resident involvement Good Fair Poor Overall confidence in Coral Gables government Excellent Excellent Excellent Excellent Excellent Excellent Excellent Fair	Fair Poor The overall direction that Coral Gables is taking Fair Good Fair Poor 16% The job Coral Gables government does at welcoming resident involvement Good Fair Poor 16% Overall confidence in Coral Gables government Good 33% Fair Poor 16% Overall confidence in Coral Gables government Excellent Good 37%			Excellent	16	6%
The overall direction that Coral Gables is taking Good Fair Poor The job Coral Gables government does at welcoming resident involvement Good Fair Poor Overall confidence in Coral Gables government Excellent Excellent	Poor Poor R8 The overall direction that Coral Gables is taking Good Fair Poor 168 The job Coral Gables government does at welcoming resident involvement Good Fair Overall confidence in Coral Gables government Good 338 Fair Poor 168 Overall confidence in Coral Gables government Good 378		dubics	Good	53	3%
The overall direction that Coral Gables is taking Good Fair Poor The job Coral Gables government does at welcoming resident involvement Good Fair Poor Overall confidence in Coral Gables government Excellent Excellent Excellent Excellent	The overall direction that Coral Gables is taking Good Fair Poor 16% The job Coral Gables government does at welcoming resident involvement Good Fair Good 33% Fair Poor 16% Overall confidence in Coral Gables government Good 37%			Fair	23	3%
Good Fair Poor The job Coral Gables government does at welcoming resident involvement Good Fair Poor Overall confidence in Coral Gables government Excellent Excellent	Good Fair Poor 16% The job Coral Gables government does at welcoming resident involvement Good Fair Poor 16% Overall confidence in Coral Gables government Excellent Good 33% Fair Poor 16% Overall confidence in Coral Gables government Excellent 33%			Poor	8	8%
The job Coral Gables government does at welcoming resident involvement Good Fair Poor Overall confidence in Coral Gables government Excellent Excellent Excellent	Fair Poor 16% The job Coral Gables government does at welcoming resident involvement Good Fair Poor 16% Overall confidence in Coral Gables government Excellent Fair 34% Foor 13% Good 37%		The overall direction that Coral Gables is taking	Excellent	14	4%
The job Coral Gables government does at welcoming resident involvement Good Fair Poor Overall confidence in Coral Gables government Excellent	Poor 16% The job Coral Gables government does at welcoming resident involvement Good 33% Fair 900r 16% Overall confidence in Coral Gables government Excellent Good 37%			Good	4 6	6%
The job Coral Gables government does at welcoming resident involvement Good Fair Poor Overall confidence in Coral Gables government Excellent	The job Coral Gables government does at welcoming resident involvement Good Fair Poor 16% Overall confidence in Coral Gables government Excellent 13% Good 37%			Fair	24	4%
welcoming resident involvement Good Fair Poor Overall confidence in Coral Gables government Excellent	welcoming resident involvement Good Fair Poor 16% Overall confidence in Coral Gables government Excellent Good 33% 7%			Poor	16	6%
Good Fair Poor Overall confidence in Coral Gables government Excellent	Good Fair Poor 16% Overall confidence in Coral Gables government Excellent Good 33% 4% 4% 4% 4% 4% 4% 5% 5% 5% 5% 5% 5% 5% 5% 5% 5% 5% 5% 5%			Excellent	16	6%
Overall confidence in Coral Gables government Excellent	Poor 16% Overall confidence in Coral Gables government Excellent 13% Good 37%		J	Good	33	3%
Overall confidence in Coral Gables government Excellent	Overall confidence in Coral Gables government Excellent 13% Good 37%			Fair	34	4%
	Good 37%			Poor	16	6%
Good			Overall confidence in Coral Gables government	Excellent	13	3%
_	Fair 38%			Good	3*	7%
Fair				Fair	38	88

Please rate the following categories of Coral Gables government	Overall confidence in Coral Gables government	Poor	12%
performance.	Generally acting in the best interest of the	Excellent	13%
	community	Good	41%
		Fair	31%
		Poor	15%
	Being honest	Excellent	16%
		Good	37%
		Fair	32%
		Poor	15%
	Being open and transparent to the public	Excellent	16%
		Good	38%
		Fair	26%
		Poor	21%
	Informing residents about issues facing the community	Excellent	12%
	Community	Good	36%
		Fair	37%
		Poor	15%
	Treating all residents fairly	Excellent	18%
		Good	44%
		Fair	27%
		Poor	10%
	Treating residents with respect	Excellent	25%
		Good	50%
		Fair	18%
		Poor	7%
Overall, how would you rate the quality of the services provided by	The City of Coral Gables	Excellent	24%
each of the following?		Good	57%
		Fair	18%
		Poor	2%
	The Federal Government	Excellent	10%
		Good	39%

Overall, how would you rate the quality of the services provided by	The Federal Government	Fair	37%
each of the following?		Poor	14%
Please rate how important, if at all, you think it is for the Coral Gables	Overall economic health	Essential	51%
community to focus on each of the		Very important	40%
following in the coming two years.		Somewhat important	10%
	Overall quality of the transportation system	Essential	49%
		Very important	40%
		Somewhat important	11%
		Not at all important	1%
	Overall design or layout of residential and commercial areas	Essential	57%
	commercial areas	Very important	35%
		Somewhat important	7%
		Not at all important	1%
	Overall quality of the City utility infrastructure	Essential	62%
		Very important	30%
		Somewhat important	9%
	Overall feeling of safety	Essential	65%
		Very important	25%
		Somewhat important	8%
		Not at all important	2%
	Overall quality of natural environment	Essential	44%
		Very important	45%
		Somewhat important	11%
	Overall quality of parks and recreation opportunities	Essential	39%
	opportunities	Very important	45%
		Somewhat important	16%
	Overall health and wellness opportunities	Essential	28%
		Very important	42%
		Somewhat important	28%
		Not at all important	2%
	Overall opportunities for education, culture, and the arts	Essential	36%

Please rate how important, if at all, you think it is for the Coral Gables community to focus on each of the	Overall opportunities for education, culture, and the arts	Very important		39%
following in the coming two years.		Somewhat important		23%
		Not at all important		3%
	Residents' connection and engagement with their community	Essential		30%
	Community	Very important		46%
		Somewhat important		22%
		Not at all important		2%
	Is your home currently on a septic tank system?	Yes		50%
		No		50%
Please indicate whether you agree or disagree with the following	I would support the implementation of this project, knowing that a significant proportion of	Strongly agree		35%
statements regarding the citywide septic to sewer conversion proposal.	the cost would be assumed by individual residents through a special assessment.	Somewhat agree		45%
	aoug u oposiui usoscomenti	Somewhat disagree	L	6%
		Strongly disagree		15%
	This project should be a priority for the City of Coral Gables.	Strongly agree		66%
		Somewhat agree		25%
		Somewhat disagree		7%
		Strongly disagree		3%
	Are you employed by a business located in Coral Gables?	No		78%
		Yes		22%
	Please indicate if you have done any of the following activities in the downtown area in the	Dined at a Coral Gables restaurant		94%
	past six months. (Select all that apply.)	Shopped at a local store		79%
		Visited Giralda Plaza		63%
		Visited Miracle Mile		89%
		Visited a local financial institution (e.g., bank, insuranc.		69%
		Visited a Coral Gables medical office		52%
		Visited a local cultural institution (e.g., theatre, cine		37%
		None of these		3%
How much of a source, if at all, do you consider each of the following to be	Local network and/or public access TV stations	Major source		20%
for obtaining information about Coral Gables?		Minor source		40%
Gables:		Not a source		41%
	City website (coralgables.com)	Major source		59%

How much of a source, if at all, do you consider each of the following to be	City website (coralgables.com)	Minor source	30%
for obtaining information about Coral Gables?		Not a source	11%
	Social media (e.g., Facebook, Twitter, Instagram,	Major source	36%
	etc.)	Minor source	32%
		Not a source	31%
	City's weekly newsletter	Major source	47%
		Minor source	32%
		Not a source	21%
	Mailed materials	Major source	44%
		Minor source	45%
		Not a source	11%
	Advertisements (e.g., newspaper, online)	Major source	22%
		Minor source	46%
		Not a source	32%
In general, how many times do you:	Access the internet from your home	Several times a day	90%
		Once a day	5%
		A few times a week	4%
		Every few weeks	0%
		Less often or never	0%
	Access the internet from your cell phone	Several times a day	93%
		Once a day	3%
		A few times a week	2%
		Every few weeks	1%
		Less often or never	2%
	Visit social media sites	Several times a day	60%
		Once a day	12%
		A few times a week	9%
		Every few weeks	3%
		Less often or never	17%
	Use or check email	Several times a day	84%
		Once a day	13%

In general, how many times do you:	Use or check email	A few times a week	1%
		Every few weeks	1%
		Less often or never	1%
	Share your opinions online	Several times a day	17%
		Once a day	4%
		A few times a week	10%
		Every few weeks	13%
		Less often or never	56%
	Shop online	Several times a day	23%
		Once a day	9%
		A few times a week	32%
		Every few weeks	30%
		Less often or never	6%
	Please rate your overall health.	Excellent	53%
		Very good	32%
		Good	14%
		Fair	1%
	What impact, if any, do you think the economy will have on your family income in the next 6 months?	Very positive	17%
	Do you think the impact will be:	Somewhat positive	22%
		Neutral	46%
		Somewhat negative	14%
		Very negative	2%
	How many years have you lived in Coral Gables?	Less than 2 years	14%
		2-5 years	19%
		6-10 years	17%
		11-20 years	15%
		More than 20 years	36%
	Which best describes the building you live in?	One family house detached from any other houses	53%
		Building with two or more homes (duplex, townhome, apa	45%
		Other	2%
	Do you rent or own your home?	Rent	37%

	Do you rent or own your home?		
	bo you rent or own your nome:	Own	63%
About how much is your monthly housing cost for the place you live	About how much is your monthly housing cost for the place you live (including rent, mortgage	Less than \$500	2%
(including rent, mortgage payment, property tax, property insurance, and	payment, property tax, property insurance and	\$500 to \$999	2%
homeowners' association (HOA) fees)		\$1,000 to \$1,499	10%
		\$1,500 to \$1,999	15%
		\$2,000 to \$2,499	19%
		\$2,500 to \$2,999	14%
		\$3,000 to \$3,499	8%
		\$3,500 or more	31%
	Do any children 17 or under live in your	No	73%
	household?	Yes	27%
	Are you or any other members of your household	No	69%
	aged 65 or older?	Yes	31%
	How much do you anticipate your household's total income before taxes will be for the current year? (Please include in your total income money from all sources for all persons living in your household.)	Less than \$25,000	2%
		\$25,000 to \$49,999	5%
		\$50,000 to \$74,999	14%
		\$75,000 to \$99,999	8%
		\$100,000 to \$149,999	14%
		\$150,000 or more	57%
Are you Spanish, Hispanic, or Latino?	Are you Spanish, Hispanic or Latino?	No, not Spanish, Hispanic, or Latino	38%
		Yes, I consider myself to be Spanish, Hispanic, or Latino	62%
	What is your race? (Mark one or more races to	Asian, Asian Indian, or Pacific Islander	2%
	indicate what race you consider yourself to be.)	Black or African American	2%
		White	96%
		Other	4%
	In which category is your age?	25-34 years	24%
		35-44 years	15%
		45-54 years	20%
		55-64 years	14%
		65-74 years	16%
		75 years or older	11%

What is your gender? Female		56%
Male		44%
Identify in another w	vay	0%

Full trends

This table contains the trends over time for the City of Coral Gables. The combined "percent positive" responses for each survey year are presented when available (e.g., excellent/good or yes). It is important to note that Coral Gables' 2018 survey was not conducted by Polco/NRC, and a number of factors (such as differences in survey construction, outreach methodology, and analysis methods) may affect the comparisons drawn between these years. Differences in survey question wording could have potentially altered the meaning of the item for the respondent. If an item was not included during the 2018 survey administration, or if survey items were deemed too different and unlikely to provide accurate trend comparisons, no percentage will be shown in the table. If the difference between the 2018 and 2021 surveys is greater than seven percentage points, the change is statistically significant.

		2018	2021
Please rate each of the following	Coral Gables as a place to live		97%
aspects of quality of life in Coral Gables.	Your neighborhood as a place to live		94%
	Coral Gables as a place to raise children		91%
	Coral Gables as a place to work		90%
	Coral Gables as a place to visit		86%
	Coral Gables as a place to retire		76%
	The overall quality of life	95%	94%
	Sense of community		69%
Please rate each of the following characteristics as they relate to	Overall economic health		90%
Coral Gables as a whole.	Overall quality of the transportation system		67%
	Overall design or layout of residential and commercial areas		72%
	Overall quality of the utility infrastructure		64%
	Overall feeling of safety		89%
	Overall quality of natural environment		92%
	Overall quality of parks and recreation opportunities		84%
	Overall health and wellness opportunities		83%

Please rate each of the following characteristics as they relate to Coral Gables as a whole. Please indicate how likely or unlikely you are to do each of the following. Please rate how safe or unsafe you feel: Trom property crime 10			
Please indicate how likely or unlikely you are to do each of the following. Please rate how safe or unsafe you In your neighborhood during the day feel: In Coral Gables's downtown/commercial area during the day From property crime From violent crime From fire, flood, or other natural disaster Please rate the job you feel the Coral Gables community does at each of the following. Please rate each of the following in the Coral Gables community. Please rate each of the following In Coral Gables community. Please rate each of the following In the Coral Gables community. Please rate each of the following In the Coral Gables community. Please rate each of the following In the Coral Gables community. Please rate each of the following In the Coral Gables community. Please rate each of the following In the Coral Gables community. Please rate each of the following In the Coral Gables community. Please rate each of the following In the Coral Gables community. Please also rate each of the following Overall image or reputation Please also rate each of the following in the Coral Gables community. Please also rate each of the following in the Coral Gables community. Please also rate each of the following in the Coral Gables community. Please also rate each of the following in the Coral Gables community. Please also rate each of the following in the Coral Gables community. Please also rate each of the following in the Coral Gables community. Please also rate each of the following in the Coral Gables community. Please of travel by car Ease of travel by public transportation At 8	_	Overall opportunities for education, culture, and the arts	75%
unlikely you are to do each of the following. Please rate how safe or unsafe you feel: In Coral Gables's downtown/commercial area during the day possible from property crime from property crime from violent crime promitive following. Please rate the job you feel the Coral Gables community does at each of the following. Please rate each of the following in the Coral Gables community. Please rate each of the following overall quality of business and service establishments from the Coral Gables community. Vibrancy of downtown/commercial area during the day power from the Coral Gables community. Please also rate each of the following overall quality of business and service establishments from the Coral Gables community. Taking care of vulnerable residents from diverse backgrounds provided business and service establishments from the Coral Gables community. Vibrancy of downtown/commercial area from the Coral Gables community. Traffic flow on major streets provided by the Coral Gables community. Please also rate each of the following in the Coral Gables community. Ease of travel by public transportation the Coral Gables community. Ease of travel by public transportation the Coral Gables community.	Coral Gables as a whole.	Residents' connection and engagement with their community	63%
Form property crime From property crime From fire, flood, or other natural disaster Please rate the job you feel the Coral Gables for the following. Please rate the job you feel the Coral Gables community does at each of the following. Please rate each of the following in the Coral Gables community. Please also rate each of the following. Please also rate each of the following. Please also rate each of the following. Please also rate each of the following in the Coral Gables community. Please also rate each of the following. Please also rate each of the following in the Coral Gables community. Please also rate each of the following in the Coral Gables community. Please also rate each of the following in the Coral Gables community. Please also rate each of the following in the Coral Gables community. Please also rate each of the following in the Coral Gables community. Ease of travel by public transportation Please also rate each of the following in the Coral Gables community. Ease of travel by public transportation Please also rate each of the following in the Coral Gables community. Ease of travel by public transportation	-	Recommend living in Coral Gables to someone who asks	96%
Feel: In Coral Gables's downtown/commercial area during the day 978		Remain in Coral Gables for the next five years	93%
In Coral Gables's downtown/commercial area during the day From property crime From violent crime From violent crime From violent crime From fire, flood, or other natural disaster Please rate the job you feel the Coral Gables community does at each of the following. Making all residents feel welcome Attracting people from diverse backgrounds Valuing/respecting residents from diverse backgrounds Taking care of vulnerable residents Overall quality of business and service establishments Variety of business and service establishments Vibrancy of downtown/commercial area Final Employment opportunities Shopping opportunities Cost of living Overall image or reputation Please also rate each of the following in the Coral Gables community. Final Ease of public parking Ease of travel by public transportation 118 Ease of travel by public transportation Attacting people Attracting people Attracting people from diverse backgrounds 678 Attracting people from diverse backgrounds 678 Cast of valuing/respecting residents Cast of valuing people from diverse backgrounds 678 Cast of living overall quality of business and service establishments 778 778 778 778 778 778 778 7		In your neighborhood during the day	96%
From violent crime From violent crime From fire, flood, or other natural disaster Please rate the job you feel the Coral Gables community does at each of the following. Making all residents feel welcome Attracting people from diverse backgrounds Valuing/respecting residents from diverse backgrounds Taking care of vulnerable residents Overall quality of business and service establishments Variety of business and service establishments Vibrancy of downtown/commercial area Employment opportunities Cost of living Overall image or reputation Please also rate each of the following in the Coral Gables community. Traffic flow on major streets Ease of public parking Ease of travel by public transportation 44%	reen.	In Coral Gables's downtown/commercial area during the day	97%
Please rate the job you feel the Coral Gables community does at each of the following. Please rate each of the following. Making all residents feel welcome Attracting people from diverse backgrounds Valuing/respecting residents from diverse backgrounds Taking care of vulnerable residents Overall quality of business and service establishments Variety of business and service establishments Vibrancy of downtown/commercial area Employment opportunities Shopping opportunities Cost of living Overall image or reputation Please also rate each of the following overall image or reputation Please also rate each of the following overall image or reputation Please also rate each of the following in the Coral Gables community. Ease of travel by car Ease of travel by public transportation 798 Attracting people from diverse backgrounds 678 608		From property crime	81%
Please rate the job you feel the Coral Gables community does at each of the following. Attracting people from diverse backgrounds Valuing/respecting residents from diverse backgrounds Taking care of vulnerable residents Overall quality of business and service establishments Variety of business and service establishments Variety of downtown/commercial area Employment opportunities Tost of living Overall image or reputation Please also rate each of the following in the Coral Gables community. Traffic flow on major streets Ease of travel by car Ease of travel by public transportation 81% Attracting people from diverse backgrounds 67% Attracting people from diverse backgrounds 67% Attracting people from diverse backgrounds 67% 60% 81% Cost of living care of vulnerable residents 70% Variety of business and service establishments 77% Vibrancy of downtown/commercial area 71% Employment opportunities 70% 70% 70% 70% 70% 70% 70% 70		From violent crime	94%
Coral Gables community does at each of the following. Attracting people from diverse backgrounds Valuing/respecting residents from diverse backgrounds Taking care of vulnerable residents Overall quality of business and service establishments Variety of business and service establishments Vibrancy of downtown/commercial area Employment opportunities Cost of living Overall image or reputation Please also rate each of the following in the Coral Gables community. Traffic flow on major streets Ease of travel by car Ease of travel by public transportation Attracting people from diverse backgrounds 67% 60% 82% Cost of living coral gables and service establishments 71% 71% 72% 73% 74% 75% 75% 75% 75% 75% 75% 75		From fire, flood, or other natural disaster	79%
each of the following. Attracting people from diverse backgrounds Valuing/respecting residents from diverse backgrounds Taking care of vulnerable residents Overall quality of business and service establishments Variety of business and service establishments Vibrancy of downtown/commercial area Employment opportunities Shopping opportunities Cost of living Overall image or reputation Please also rate each of the following in the Coral Gables community. Traffic flow on major streets Ease of public parking Ease of travel by car Ease of travel by public transportation Attracting people from diverse backgrounds 828 638 638 648 658 678 678 678 678 678 678 67		Making all residents feel welcome	81%
Taking care of vulnerable residents Please rate each of the following in the Coral Gables community. Overall quality of business and service establishments Variety of business and service establishments Variety of business and service establishments Variety of downtown/commercial area Employment opportunities 70% Cost of living Overall image or reputation Please also rate each of the following in the Coral Gables community. Traffic flow on major streets Ease of public parking Ease of travel by car Ease of travel by public transportation 44%		Attracting people from diverse backgrounds	67%
Please rate each of the following in the Coral Gables community. Variety of business and service establishments Vibrancy of downtown/commercial area Employment opportunities Shopping opportunities Cost of living Overall image or reputation Please also rate each of the following in the Coral Gables community. Traffic flow on major streets Ease of public parking Ease of travel by car Ease of travel by public transportation 86% 86% 77% 71% 71% 71% 71% 71% 71% 7		Valuing/respecting residents from diverse backgrounds	82%
in the Coral Gables community. Variety of business and service establishments 778 Vibrancy of downtown/commercial area Employment opportunities 738 Shopping opportunities Cost of living Overall image or reputation Please also rate each of the following in the Coral Gables community. Traffic flow on major streets Ease of public parking Ease of travel by car Ease of travel by public transportation 448		Taking care of vulnerable residents	63%
Variety of business and service establishments Vibrancy of downtown/commercial area Employment opportunities Shopping opportunities Cost of living Overall image or reputation Please also rate each of the following in the Coral Gables community. Traffic flow on major streets Ease of public parking Ease of travel by car Ease of travel by public transportation 77% 77% 78% 79% 70% 70% 70% 70% 70% 70% 70		Overall quality of business and service establishments	86%
Employment opportunities Shopping opportunities Cost of living Overall image or reputation Please also rate each of the following in the Coral Gables community. Ease of public parking Ease of travel by car Ease of travel by public transportation 73% 70% 28% 70% 60% 60%	in the Coral Gables Community.	Variety of business and service establishments	77%
Shopping opportunities Cost of living Overall image or reputation Please also rate each of the following in the Coral Gables community. Ease of public parking Ease of travel by car Ease of travel by public transportation 70% 70% 88% 60% 60%		Vibrancy of downtown/commercial area	71%
Cost of living Overall image or reputation Please also rate each of the following in the Coral Gables community. Ease of public parking Ease of travel by car Ease of travel by public transportation 28% Overall image or reputation 94% 54% 60% Ease of travel by public transportation 44%		Employment opportunities	73%
Overall image or reputation Please also rate each of the following in the Coral Gables community. Ease of public parking Ease of travel by car Ease of travel by public transportation Overall image or reputation 94% 54% 60% 60%		Shopping opportunities	70%
Please also rate each of the following in the Coral Gables community. Ease of public parking Ease of travel by car Ease of travel by public transportation 38% 60%		Cost of living	28%
following in the Coral Gables community. Ease of public parking Ease of travel by car Ease of travel by public transportation 44%		Overall image or reputation	94%
Ease of public parking Ease of travel by car Ease of travel by public transportation 44%		Traffic flow on major streets	38%
Ease of travel by public transportation 44%	_	Ease of public parking	54% 36%
		Ease of travel by car	60%
Ease of travel by bicycle		Ease of travel by public transportation	44%
		Ease of travel by bicycle	48%

Please also rate each of the following in the Coral Gables community.

Ease of walking		72%
Well-planned residential growth		59%
Well-planned commercial growth		46%
Well-designed neighborhoods		75%
Preservation of the historical or cultural character of the community		79%
Public places where people want to spend time		73%
Variety of housing options		48%
Availability of affordable quality housing		18%
Overall quality of new development		56%
Overall appearance		88%
Cleanliness		89%
Water resources		84%
Air quality		96%
Availability of paths and walking trails		60%
Fitness opportunities		62%
Recreational opportunities		68%
Opportunities to attend cultural/arts/music activities	93%	65%
Community support for the arts		72%
K-12 education		71%
Adult educational opportunities		61%
Sense of civic/community pride		77%
Neighborliness of residents		73%
Opportunities to participate in social events and activities		67%
Opportunities to attend special events and festivals	95%	72%
Opportunities to volunteer		64%

Please also rate each of the following in the Coral Gables	Opportunities to participate in community matters		69%
community.	Openness and acceptance of the community toward people of diver		64%
Please indicate whether or not you have done each of the following in	Contacted the City of Coral Gables for help or information		65%
the last 12 months.	Contacted Coral Gables elected officials to express your opinion		21%
	Attended a local public meeting		20%
	Watched a local public meeting		26%
	Volunteered your time to some group/activity		14%
	Campaigned or advocated for a local issue, cause, or candidate		22%
	Voted in your most recent local election		71%
	Used public transportation instead of driving		36%
	Carpooled with other adults or children instead of driving alone		41%
	Walked or biked instead of driving		75%
Please rate the quality of each of the following services in Coral	Public information services	88%	75%
Gables.	Economic development		74%
	Traffic enforcement		70%
	Street repair	74%	57%
	Street cleaning		80%
	Street lighting		54%
	Sidewalk maintenance		52%
	Bus or transit services		81%
	Land use, planning and zoning		54%
	Code enforcement		68%
	Garbage collection	92%	82%
	Sewer services		79%
	Storm water management		73%

Please rate the quality of each of 74% Power (electric and/or gas) utility the following services in Coral Gables. 75% Utility billing 888 Police/Sheriff services 90% 81% Crime prevention 96% Ambulance or emergency medical services Fire services 96% Fire prevention and education 96% 82% 81% **Emergency preparedness** Preservation of natural areas 75% Coral Gables open space 73% 87% 65% Recycling 75% Yard waste pick-up 85% City parks Recreation programs or classes 92% 69% 72% Recreation centers or facilities 86% Public library services Overall customer service by Coral Gables employees 83% 69% Please rate the following The value of services for the taxes paid to Coral Gables categories of Coral Gables 60% The overall direction that Coral Gables is taking government performance. 50% The job Coral Gables government does at welcoming resident invol.. Overall confidence in Coral Gables government 50% Generally acting in the best interest of the community 54% Being honest 53% 53% Being open and transparent to the public Informing residents about issues facing the community 48%

Treating all residents fairly Overall, how would you rate the quality of the services provided by each of the following? Please rate how important, if at all, you think it is for the Coral Gables occased of the following in the coming two years. Overall quality of the transportation system ach of the following in the coming two years. Overall design or layout of residential and commercial areas Overall quality of the utility infrastructure Overall quality of natural environment Overall quality of parks and recreation opportunities Overall opportunities for education, culture, and the arts Residents' connection and engagement with their community 768 Residents' connection and engagement with their community 768 Access the internet from your home Visit social media sites Use or check email Shop online Treating all residents fairly 758 758 758 809 809 809 809 809 809 809 8	Please rate the following		
Overall, how would you rate the quality of the services provided by each of the following? Please rate how important, if at all, you think it is for the Coral Gables community to focus on each of the following in the coming two years. Overall quality of the transportation system Overall design or layout of residential and commercial areas Overall quality of the utility infrastructure Overall feeling of safety Overall quality of parks and recreation opportunities Overall quality of parks and recreation opportunities Overall opportunities for education, culture, and the arts Residents' connection and engagement with their community Access the internet from your cell phone Visit social media sites Use or check email Share your opinions online	categories of Coral Gables	Treating all residents fairly	62%
quality of the services provided by each of the following? Please rate how important, if at all, you think it is for the Coral Gables community to focus on each of the following in the coming two years. Overall quality of the transportation system Overall design or layout of residential and commercial areas Overall quality of the utility infrastructure Overall quality of parks and recreation opportunities Overall opportunities for education, culture, and the arts Residents' connection and engagement with their community In general, how many times do you: Access the internet from your home Visit social media sites Use or check email Share your opinions online Overall government 49% Overall section of the following: 90% 88% 88% 48% Overall quality of parks and recreation opportunities 70% Overall opportunities for education, culture, and the arts 74% Residents' connection and engagement with their community 76% Access the internet from your home 99% Visit social media sites Use or check email Share your opinions online		Treating residents with respect	75%
Please rate how important, if at all, you think it is for the Coral Gables community to focus on each of the following in the coming two years. Overall quality of the transportation system Overall design or layout of residential and commercial areas Overall quality of the utility infrastructure Overall quality of parks and recreation opportunities Overall quality of parks and recreation opportunities Overall opportunities for education, culture, and the arts Residents' connection and engagement with their community In general, how many times do you: Access the internet from your home Oviet internet from your cell phone Visit social media sites Use or check email Share your opinions online Overall economic health 90% Overall quality of the transportation system 88% Overall quality of residential and commercial areas 92% Overall design or layout of residential and commercial areas 92% Overall quality of parks and recreation opportunities 70% Overall quality of parks and recreation opportunities 70% Overall opportunities for education, culture, and the arts 74% Residents' connection and engagement with their community 76% Access the internet from your home 99% Visit social media sites Use or check email Share your opinions online	_	The City of Coral Gables	80%
all, you think it is for the Coral Gables community to focus on each of the following in the coming two years. Overall quality of the transportation system Overall design or layout of residential and commercial areas Overall quality of the utility infrastructure Overall feeling of safety Overall quality of natural environment Overall quality of parks and recreation opportunities Overall health and wellness opportunities Overall opportunities for education, culture, and the arts Residents' connection and engagement with their community 76% In general, how many times do you: Access the internet from your home 99% Visit social media sites Use or check email Share your opinions online 31%		The Federal Government	49%
Gables community to focus on each of the following in the coming two years. Overall quality of the transportation system Overall design or layout of residential and commercial areas Overall quality of the utility infrastructure Overall feeling of safety Overall quality of natural environment Overall quality of parks and recreation opportunities Overall opportunities for education, culture, and the arts Residents' connection and engagement with their community 76% In general, how many times do you: Access the internet from your home 99% Visit social media sites Use or check email Share your opinions online Overall quality of the transportation system 92% 0verall design or layout of residential and commercial areas 92% 92% 92% 92% 92% 92% 92% 92		Overall economic health	90%
two years. Overall design or layout of residential and commercial areas Overall quality of the utility infrastructure Overall feeling of safety Overall quality of natural environment 89% Overall quality of parks and recreation opportunities Overall health and wellness opportunities Overall opportunities for education, culture, and the arts Residents' connection and engagement with their community 76% In general, how many times do you: Access the internet from your home 99% Visit social media sites Use or check email Share your opinions online 31%	Gables community to focus on		888
Overall quality of natural environment Overall quality of parks and recreation opportunities Overall health and wellness opportunities Overall opportunities for education, culture, and the arts Residents' connection and engagement with their community 76% In general, how many times do you: Access the internet from your home 99% Visit social media sites Use or check email Share your opinions online 31%			92%
Overall quality of natural environment Overall quality of parks and recreation opportunities Overall health and wellness opportunities Overall opportunities for education, culture, and the arts Residents' connection and engagement with their community 76% In general, how many times do you: Access the internet from your home 99% Visit social media sites Use or check email 98% Share your opinions online 31%		Overall quality of the utility infrastructure	91%
Overall quality of parks and recreation opportunities Overall health and wellness opportunities Overall opportunities for education, culture, and the arts Residents' connection and engagement with their community 76% In general, how many times do you: Access the internet from your home 99% Visit social media sites 80% Use or check email 98% Share your opinions online		Overall feeling of safety	90%
Overall health and wellness opportunities Overall opportunities for education, culture, and the arts Residents' connection and engagement with their community 76% In general, how many times do you: Access the internet from your home Access the internet from your cell phone 97% Visit social media sites 80% Use or check email Share your opinions online 31%		Overall quality of natural environment	89%
Overall opportunities for education, culture, and the arts Residents' connection and engagement with their community 76% In general, how many times do you: Access the internet from your home 99% Access the internet from your cell phone 97% Visit social media sites Use or check email 98% Share your opinions online 31%		Overall quality of parks and recreation opportunities	84%
Residents' connection and engagement with their community 76% In general, how many times do you: Access the internet from your home 99% Visit social media sites 80% Use or check email 98% Share your opinions online 31%		Overall health and wellness opportunities	70%
In general, how many times do you: Access the internet from your home 99% Visit social media sites Use or check email Share your opinions online 31%		Overall opportunities for education, culture, and the arts	74%
you: Access the internet from your cell phone Visit social media sites Use or check email Share your opinions online 78 978 808 988		Residents' connection and engagement with their community	76%
Access the internet from your cell phone Visit social media sites Use or check email Share your opinions online 978 808 318	·	Access the internet from your home	99%
Use or check email Share your opinions online 31%	you:	Access the internet from your cell phone	97%
Share your opinions online 31%		Visit social media sites	80%
Share your opinions online		Use or check email	98%
Shop online 65%		Share your opinions online	31%
		Shop online	65%
Please rate your overall health. 85%		Please rate your overall health.	85%
What impact, if any, do you think the economy will have on your fa 39%		What impact, if any, do you think the economy will have on your fa	39%

Methods (open participation)

As part of its participation in The National Community SurveyTM (The NCSTM), the City of Coral Gables conducted a survey of 369 residents. Survey invitations were mailed to randomly selected households and data were collected from September 21st, 2021 to November 16th, 2021. The results from this main survey effort represent the most robust estimate of your residents' opinions.

After the above data collection period was underway, a link to an online open participation survey was publicized by the City of Coral Gables. The open participation survey was identical to the probability sample survey with two small updates; it included a map at the beginning asking where the respondent lives and also a question about where they heard about the survey. The open participation survey was open to all city residents and became available on October 26th, 2021. The survey remained open for three weeks and there were 100 responses.

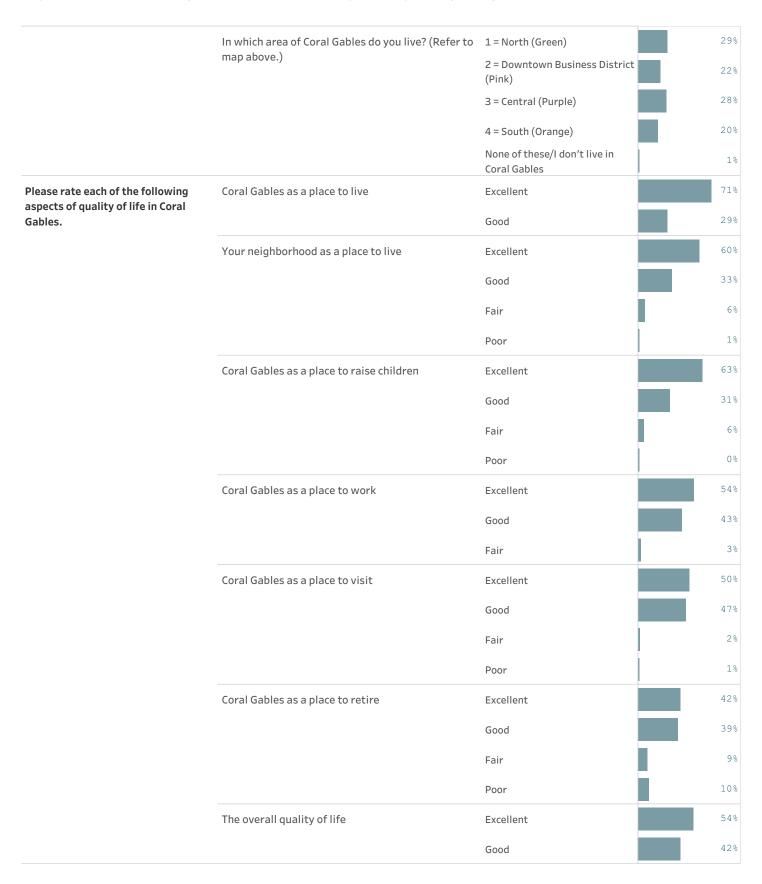
The open participation survey data were not collected through a random sample and it is unknown who in the community was aware of the survey; therefore, a level of confidence in the representativeness of the sample cannot be estimated. However, to reduce bias where possible, these data were statistically weighted to match the demographic characteristics of the 2010 Census and 2019 American Community Survey estimates for adults in the City of Coral Gables. The characteristics used for weighting were age, sex, race, Hispanic origin, housing type, housing tenure, and area. No adjustments were made for design effects. Weights were calculated using an iterative, multiplicative raking model known as the ANES Weighting Algorithm.* The results of the weighting scheme for the open participation survey are presented in the following table.

* Pasek, J. (2010). ANES Weighting Algorithm. Retrieved from https://web.stanford.edu/group/iriss/cgi-bin/anesrake/resources/RakingDescription.pdf

		Unweighted	Weighted	Target*
Age	18-34	4%	20%	32%
	35-54	35%	37%	32%
	55+	61%	43%	37%
Area	Central	14%	28%	24%
	Downtown business district	22%	23%	32%
	North	54%	29%	27%
	South	9%	20%	17%
Hispanic	No, not Spanish, Hispanic, or Latino	54%	42%	42%
	Yes, I consider myself to be Spanish, Hispa	46%	58%	58%
Housing type	Attached	31%	46%	46%
	Detached	69%	54%	54%
race	Not white	4%	8%	8%
	White	96%	92%	92%
Race/ethnicity	Not white alone	49%	60%	65%
	White alone, not Hispanic or Latino	51%	40%	35%
Sex	Female	65%	59%	53%
	Male	35%	41%	47%
Sex/age	Female 18-34	3%	15%	16%
	Female 35-54	24%	20%	17%
	Female 55+	38%	24%	20%
	Male 18-34	1%	5%	16%
	Male 35-54	11%	17%	14%
	Male 55+	22%	19%	16%
Tenure	Own	83%	63%	63%
	Rent	17%	37%	37%

Open participation survey results

This dashboard contains a complete set of responses to each question on the open participation survey. By default, "don't know" responses are excluded, but may be added to the table using the response filter to the right. When a table for a question that only permitted a single response does not total to exactly 100%, it is due to the common practice of percentages being rounded to the nearest whole number.



Please rate each of the following aspects of quality of life in Coral	The overall quality of life	Fair	3%
Gables.		Poor	2%
	Sense of community	Excellent	34%
		Good	36%
		Fair	20%
		Poor	9%
Please rate each of the following	Overall economic health	Excellent	35%
characteristics as they relate to Coral Gables as a whole.		Good	58%
		Fair	4%
		Poor	4%
	Overall quality of the transportation system	Excellent	19%
		Good	38%
		Fair	32%
		Poor	11%
	Overall design or layout of residential and	Excellent	37%
	commercial areas	Good	37%
		Fair	20%
		Poor	5%
	Overall quality of the utility infrastructure	Excellent	13%
		Good	46%
		Fair	24%
		Poor	16%
	Overall feeling of safety	Excellent	41%
		Good	55%
		Fair	2%
		Poor	2%
	Overall quality of natural environment	Excellent	42%
		Good	49%
		Fair	7%
		Poor	1%
	Overall quality of parks and recreation	Excellent	41%
	opportunities	Good	40%

Please rate each of the following characteristics as they relate to Coral	Overall quality of parks and recreation opportunities	Fair	17%
Gables as a whole.		Poor	2%
	Overall health and wellness opportunities	Excellent	17%
		Good	56%
		Fair	23%
		Poor	4%
	Overall opportunities for education, culture, and	Excellent	17%
	the arts	Good	71%
		Fair	13%
	Residents' connection and engagement with their	Excellent	18%
	community	Good	51%
		Fair	27%
		Poor	4%
Please indicate how likely or unlikely	Recommend living in Coral Gables to someone who	Very likely	68%
you are to do each of the following.	asks	Somewhat likely	28%
		Somewhat unlikely	3%
	Remain in Coral Gables for the next five years	Very likely	72%
		Somewhat likely	26%
		Somewhat unlikely	1%
		Very unlikely	1%
Please rate how safe or unsafe you feel:	In your neighborhood during the day	Very safe	76%
reer:		Somewhat safe	21%
		Neither safe nor unsafe	3%
	In Coral Gables's downtown/commercial area during the day	Very safe	69%
	during the day	Somewhat safe	28%
		Neither safe nor unsafe	3%
		Somewhat unsafe	0%
	From property crime	Very safe	36%
		Somewhat safe	51%
		Neither safe nor unsafe	3%
		Somewhat unsafe	10%
		Very unsafe	0%

Please rate how safe or unsafe you feel:	From violent crime	Very safe	59%
		Somewhat safe	38%
		Neither safe nor unsafe	2%
		Somewhat unsafe	1%
	From fire, flood, or other natural disaster	Very safe	41%
		Somewhat safe	45%
		Neither safe nor unsafe	11%
		Somewhat unsafe	2%
		Very unsafe	1%
Please rate the job you feel the Coral		Excellent	19%
Gables community does at each of the following.		Good	56%
		Fair	19%
		Poor	6%
	Attracting people from diverse backgrounds	Excellent	24%
		Good	40%
		Fair	24%
		Poor	13%
	Valuing/respecting residents from diverse backgrounds	Excellent	20%
	backgrounds	Good	51%
		Fair	17%
		Poor	12%
	Taking care of vulnerable residents	Excellent	14%
		Good	59%
		Fair	25%
		Poor	1%
Please rate each of the following in the Coral Gables community.	Overall quality of business and service establishments	Excellent	27%
the coral cashes community.	establishments	Good	63%
		Fair	7%
		Poor	3%
	Variety of business and service establishments	Excellent	21%
		Good	59%
		Fair	13%

Please rate each of the following in the Coral Gables community.	Variety of business and service establishments	Poor	7%
·	Vibrancy of downtown/commercial area	Excellent	21%
		Good	53%
		Fair	18%
		Poor	8%
	Employment opportunities	Excellent	20%
		Good	62%
		Fair	11%
		Poor	7%
	Shopping opportunities	Excellent	13%
		Good	57%
		Fair	24%
		Poor	6%
	Cost of living	Excellent	1%
		Good	36%
		Fair	35%
		Poor	29%
	Overall image or reputation	Excellent	51%
		Good	46%
		Fair	4%
Please also rate each of the following in the Coral Gables community.	Traffic flow on major streets	Excellent	0%
		Good	30%
		Fair	49%
		Poor	20%
	Ease of public parking	Excellent	3%
		Good	36%
		Fair	27%
		Poor	34%
	Ease of travel by car	Excellent	3%
		Good	49%
		Fair	37%
		Poor	11%

Please also rate each of the following in the Coral Gables community.	Ease of travel by public transportation	Excellent		14%
•		Good		17%
		Fair		44%
		Poor		25%
	Ease of travel by bicycle	Excellent		3%
		Good		26%
		Fair		28%
		Poor		44%
	Ease of walking	Excellent		15%
		Good		55%
		Fair		22%
		Poor		7%
	Well-planned residential growth	Excellent		10%
		Good		35%
		Fair		34%
		Poor		22%
	Well-planned commercial growth	Excellent		10%
		Good		37%
		Fair		18%
		Poor		35%
	Well-designed neighborhoods	Excellent		20%
		Good		55%
		Fair		18%
		Poor		8%
	Preservation of the historical or cultural character of the community	Excellent		27%
	or the community	Good		49%
		Fair		19%
		Poor		5%
	Public places where people want to spend time	Excellent		18%
		Good		65%
		Fair		13%
		Poor	1	4%
			69	

Please also rate each of the following in the Coral Gables community.	Variety of housing options	Excellent	0%
		Good	38%
		Fair	39%
		Poor	23%
	Availability of affordable quality housing	Excellent	3%
		Good	1%
		Fair	29%
		Poor	66%
	Overall quality of new development	Excellent	13%
		Good	33%
		Fair	26%
		Poor	28%
	Overall appearance	Excellent	55%
		Good	31%
		Fair	13%
		Poor	1%
	Cleanliness	Excellent	55%
		Good	31%
		Fair	8%
		Poor	6%
	Water resources	Excellent	19%
		Good	48%
		Fair	32%
		Poor	1%
	Air quality	Excellent	27%
		Good	51%
		Fair	21%
		Poor	1%
	Availability of paths and walking trails	Excellent	5%
		Good	48%
		Fair	24%
		Poor	24%

Please also rate each of the following in the Coral Gables community.	Fitness opportunities	Excellent	1	3%
in the coral dables community.		Good	3	39%
		Fair	4	45%
		Poor	1	12%
	Recreational opportunities	Excellent	1	11%
		Good		52%
		Fair	3	32%
		Poor	1	6%
	Opportunities to attend cultural/arts/music	Excellent	2	26%
	activities	Good	6	63%
		Fair	1	11%
	Community support for the arts	Excellent	3	32%
		Good	Ę	54%
		Fair	1	13%
		Poor		0%
	K-12 education	Excellent	1	11%
		Good	6	50%
		Fair	2	20%
		Poor		9%
	Adult educational opportunities	Excellent	ı	7%
		Good	6	60%
		Fair	1	10%
		Poor	2	23%
	Sense of civic/community pride	Excellent	3	32%
		Good	4	45%
		Fair	2	20%
		Poor	<u> </u>	3%
	Neighborliness of residents	Excellent		23%
		Good		48%
		Fair		15%
		Dean	1	132

Opportunities to participate in social events and

activities

Poor

Excellent

13%

22%

Please also rate each of the following in the Coral Gables community.	Opportunities to participate in social events and activities	Good	56%
		Fair	17%
		Poor	5%
	Opportunities to attend special events and festivals	Excellent	21%
	TESTIVAIS	Good	63%
		Fair	12%
		Poor	5%
	Opportunities to volunteer	Excellent	13%
		Good	63%
		Fair	18%
		Poor	7%
	Opportunities to participate in community matters	Excellent	10%
		Good	65%
		Fair	18%
		Poor	7%
	Openness and acceptance of the community toward people of diverse backgrounds	Excellent	19%
	people of diverse backgrounds	Good	42%
		Fair	26%
		Poor	14%
Please indicate whether or not you have done each of the following in the	Contacted the City of Coral Gables for help or	No	37%
last 12 months.	momuton	Yes	63%
	Contacted Coral Gables elected officials to express your opinion	No	68%
	your opinion	Yes	32%
	Attended a local public meeting	No	47%
		Yes	53%
	Watched a local public meeting	No	44%
		Yes	56%
	Volunteered your time to some group/activity	No	60%
		Yes	40%
	Campaigned or advocated for a local issue, cause, or candidate	No	68%
		Yes	32%
	Voted in your most recent local election	No	25%

Please indicate whether or not you have done each of the following in the	Voted in your most recent local election	Yes	75%
last 12 months.	Used public transportation instead of driving	No	54%
		Yes	46%
	Carpooled with other adults or children instead of	No	55%
	driving alone	Yes	45%
	Walked or biked instead of driving	No	26%
		Yes	74%
Please rate the quality of each of the following services in Coral Gables.	Public information services	Excellent	8%
Tollowing Services in Coral Gables.		Good	69%
		Fair	20%
		Poor	3%
	Economic development	Excellent	18%
		Good	55%
		Fair	19%
		Poor	9%
	Traffic enforcement	Excellent	8%
		Good	27%
		Fair	42%
		Poor	24%
	Street repair	Excellent	10%
		Good	60%
		Fair	16%
		Poor	13%
	Street cleaning	Excellent	25%
		Good	54%
		Fair	10%
		Poor	10%
	Street lighting	Excellent	88
		Good	50%
		Fair	27%
	Cidewall maintanana	Poor	14%
	Sidewalk maintenance	Excellent	12%

Please rate the quality of each of the following services in Coral Gables.	Sidewalk maintenance	Good	41%
Š		Fair	32%
		Poor	15%
	Bus or transit services	Excellent	15%
		Good	52%
		Fair	24%
		Poor	9%
	Land use, planning and zoning	Excellent	14%
		Good	20%
		Fair	39%
		Poor	27%
	Code enforcement	Excellent	17%
		Good	41%
		Fair	26%
		Poor	17%
	Garbage collection	Excellent	28%
		Good	36%
		Fair	30%
		Poor	6%
	Sewer services	Excellent	20%
		Good	51%
		Fair	7%
		Poor	22%
	Storm water management	Excellent	17%
		Good	58%
		Fair	11%
		Poor	14%
	Power (electric and/or gas) utility	Excellent	14%
		Good	66%
		Fair	17%
		Poor	3%
	Utility billing	Excellent	11%
			74

Please rate the quality of each of the following services in Coral Gables.	Utility billing	Good	67%
		Fair	22%
		Poor	0%
	Police/Sheriff services	Excellent	45%
		Good	48%
		Fair	6%
		Poor	1%
	Crime prevention	Excellent	33%
		Good	62%
		Fair	4%
		Poor	1%
	Ambulance or emergency medical services	Excellent	59%
		Good	41%
		Fair	0%
	Fire services	Excellent	59%
		Good	41%
		Fair	0%
	Fire prevention and education	Excellent	23%
		Good	59%
		Fair	15%
		Poor	3%
	Emergency preparedness	Excellent	19%
		Good	58%
		Fair	16%
		Poor	7%
	Preservation of natural areas	Excellent	37%
		Good	37%
		Fair	22%
		Poor	4%
	Coral Gables open space	Excellent	37%
		Good	27%
		Fair	32%
			75

Please rate the quality of each of the following services in Coral Gables.	Coral Gables open space	Poor	3%
ronouning services in coral casies.	Recycling	Excellent	27%
		Good	43%
		Fair	24%
		Poor	6%
	Yard waste pick-up	Excellent	24%
		Good	54%
		Fair	15%
		Poor	7%
	City parks	Excellent	37%
		Good	49%
		Fair	13%
		Poor	1%
	Recreation programs or classes	Excellent	15%
		Good	50%
		Fair	28%
		Poor	6%
	Recreation centers or facilities	Excellent	21%
		Good	55%
		Fair	20%
		Poor	5%
	Public library services	Excellent	33%
		Good	51%
		Fair	12%
		Poor	4%
	Overall customer service by Coral Gables employee		15%
		Good	71%
		Fair	13%
		Poor	2%
Please rate the following categories of Coral Gables government	The value of services for the taxes paid to Coral Gables	Excellent	29%
performance.		Good	38%
		Fair	76

The value of services for the taxes paid to Coral Please rate the following categories 4% Poor Gables of Coral Gables government performance. 14% The overall direction that Coral Gables is taking Excellent Good 38% 34% Fair Poor 14% 11% The job Coral Gables government does at Excellent welcoming resident involvement Good 51% Fair 25% 13% Poor 11% Overall confidence in Coral Gables government Excellent 49% Good 30% Fair 10% Poor 7% Generally acting in the best interest of the Excellent community Good 34% 42% Fair 17% Poor 88 Being honest Excellent Good 33% 40% Fair 19% Poor 8% Being open and transparent to the public Excellent 29% Good 42% Fair Poor 21% 7% Informing residents about issues facing the Excellent community 47% Good 28% Fair 18% Poor Treating all residents fairly 11% Excellent 42% Good 31% Fair

Please rate the following categories of Coral Gables government	Treating all residents fairly	Poor	16%
performance.	Treating residents with respect	Excellent	20%
		Good	49%
		Fair	22%
		Poor	9%
Overall, how would you rate the	The City of Coral Gables	Excellent	24%
quality of the services provided by each of the following?		Good	65%
		Fair	10%
		Poor	1%
	The Federal Government	Excellent	2%
		Good	36%
		Fair	27%
		Poor	34%
Please rate how important, if at all,	Overall economic health	Essential	57%
you think it is for the Coral Gables community to focus on each of the		Very important	37%
following in the coming two years.		Somewhat important	4%
		Not at all important	2%
	Overall quality of the transportation system	Essential	50%
		Very important	39%
		Somewhat important	9%
		Not at all important	1%
	Overall design or layout of residential and commercial areas	Essential	69%
	Confinercial areas	Very important	18%
		Somewhat important	13%
	Overall quality of the utility infrastructure	Essential	55%
		Very important	38%
		Somewhat important	6%
		Not at all important	1%
	Overall feeling of safety	Essential	70%
		Very important	20%
		Somewhat important	10%
		Not at all important	1%

Please rate how important, if at all, you think it is for the Coral Gables	Overall quality of natural environment	Essential	53%
community to focus on each of the following in the coming two years.		Very important	36%
		Somewhat important	11%
	Overall quality of parks and recreation	Essential	45%
	opportunities	Very important	42%
		Somewhat important	13%
		Not at all important	1%
	Overall health and wellness opportunities	Essential	20%
		Very important	39%
		Somewhat important	40%
		Not at all important	1%
	Overall opportunities for education, culture, and	Essential	26%
	the arts	Very important	47%
		Somewhat important	26%
		Not at all important	1%
	Residents' connection and engagement with their community	Essential	34%
	Community	Very important	44%
		Somewhat important	22%
		Not at all important	0%
	Is your home currently on a septic tank system?	Yes	41%
		No	59%
	Are you employed by a business located in Coral Gables?	No	74%
	dubies.	Yes	26%
	Please indicate if you have done any of the following activities in the downtown area in the	Dined at a Coral Gables restaurant	88%
	past six months. (Select all that apply.)	Shopped at a local store	76%
		Visited Giralda Plaza	70%
		Visited Miracle Mile	85%
		Visited a local financial institution (e.g., bank, insuranc.	58%
		Visited a Coral Gables medical office	53%
		Visited a local cultural institution (e.g., theatre, cine	54%
		None of these	4%
How much of a source, if at all, do you consider each of the following to be	Local network and/or public access TV stations	Major source	79

How much of a source, if at all, do you consider each of the following to be	Local network and/or public access TV stations	Minor source	51%
for obtaining information about Coral Gables?		Not a source	36%
	City website (coralgables.com)	Major source	52%
		Minor source	38%
		Not a source	9%
	Social media (e.g., Facebook, Twitter, Instagram,	Major source	48%
	etc.)	Minor source	23%
		Not a source	28%
	City's weekly newsletter	Major source	76%
		Minor source	13%
		Not a source	11%
	Mailed materials	Major source	51%
		Minor source	33%
		Not a source	16%
	Advertisements (e.g., newspaper, online)	Major source	18%
		Minor source	51%
		Not a source	30%
In general, how many times do you:	Access the internet from your home	Several times a day	85%
		Once a day	10%
		A few times a week	2%
		Every few weeks	1%
		Less often or never	2%
	Access the internet from your cell phone	Several times a day	90%
		Once a day	3%
		A few times a week	4%
		Less often or never	3%
	Visit social media sites	Several times a day	59%
		Once a day	16%
		A few times a week	3%
		Every few weeks	2%
		Less often or never	20%
	Use or check email	Several times a day	95%

In general, how many times do you:	Use or check email	1		
general, now many cimes do you.	OSC OF CHECK CHIMII	Once a day	l	5%
		Every few weeks		1%
	Share your opinions online	Several times a day		17%
		Once a day		3%
		A few times a week		17%
		Every few weeks		20%
		Less often or never		42%
	Shop online	Several times a day		10%
		Once a day		9%
		A few times a week		51%
		Every few weeks		25%
		Less often or never		5%
	Please rate your overall health.	Excellent		33%
		Very good		53%
		Good		4%
		Fair		9%
	What impact, if any, do you think the economy will	Very positive		4%
	have on your family income in the next 6 months? Do you think the impact will be:	Somewhat positive		34%
		Neutral		29%
		Somewhat negative		31%
		Very negative		1%
	How many years have you lived in Coral Gables?	Less than 2 years		16%
		2-5 years		20%
		6-10 years		15%
		11-20 years		17%
		More than 20 years		31%
	Which best describes the building you live in?	One family house detached from any other houses	_	54%
		Building with two or more homes (duplex, townhome, apa		46%
	Do you rent or own your home?	Rent		37%
		Own		63%
About how much is your monthly	About how much is your monthly housing cost for	\$500 to \$999		3%
housing cost for the place you live (including rent, mortgage payment,	the place you live (including rent, mortgage payment, property tax, property insurance and	\$1,000 to \$1,499		24%
	homeowners' association (HOA) fees)?	!	81	

About how much is your monthly housing cost for the place you live	About how much is your monthly housing cost for the place you live (including rent, mortgage	\$1,500 to \$1,999	7%
(including rent, mortgage payment,	payment, property tax, property insurance and homeowners' association (HOA) fees)?	\$2,000 to \$2,499	17%
homeowners' association (HOA) fees)		\$2,500 to \$2,999	7%
		\$3,000 to \$3,499	3%
		\$3,500 or more	39%
	Do any children 17 or under live in your household?	No	67%
		Yes	33%
	Are you or any other members of your household	No	72%
	aged 65 or older?	Yes	28%
	How much do you anticipate your household's total	Less than \$25,000	1%
	income before taxes will be for the current year? (Please include in your total income money from all	\$25,000 to \$49,999	3%
	\$50,000 to \$74,999	12%	
	\$75,000 to \$99,999	10%	
		\$100,000 to \$149,999	26%
		\$150,000 or more	48%
Are you Spanish, Hispanic, or Latino?	Are you Spanish, Hispanic or Latino?	No, not Spanish, Hispanic, or Latino	42%
		Yes, I consider myself to be Spanish, Hispanic, or Latino	58%
	What is your race? (Mark one or more races to	Asian, Asian Indian, or Pacific Islander	7%
	indicate what race you consider yourself to be.)	Black or African American	1%
		White	92%
		Other	2%
	In which category is your age?	18-24 years	5%
		25-34 years	15%
		35-44 years	21%
		45-54 years	16%
		55-64 years	17%
		65-74 years	18%
		75 years or older	8%
	What is your gender?	Female	59%
		Male	41%
		Identify in another way	0%
	How did you hear about this survey? (Select all that apply.)	The city's website	8%

How did you hear about this survey? (Select all that apply.)	The city's social media (Facebook, Twitter, Instagram,	16%
	Received an email from the city	62%
	In a city newsletter or utility bill	14%
	In my Facebook feed	3%
	Saw it on the city's cable channel	0%
	Heard about it from a family member, friend or neighborhood	4%
	Other	0%

Please complete this survey if you are the adult (age 18 or older) in the household who most recently had a birthday (the year of birth does not matter). Your responses are confidential and no identifying information will be shared.

1	Please rate each	of the following	aspects of qual	ity of life in C	oral Gables
1.	I lease late eath	of the following	aspects of quai	ity of the in C	ui ai uabies.

<u>Excellent</u>	<u>Good</u>	<u>Fair</u>	<u>Poor</u>	<u>Don't know</u>
Coral Gables as a place to live1	2	3	4	5
Your neighborhood as a place to live1	2	3	4	5
Coral Gables as a place to raise children1	2	3	4	5
Coral Gables as a place to work1	2	3	4	5
Coral Gables as a place to visit1	2	3	4	5
Coral Gables as a place to retire1	2	3	4	5
The overall quality of life in Coral Gables1	2	3	4	5
Sense of community1	2	3	4	5

2. Please rate each of the following characteristics as they relate to Coral Gables as a whole.

Overall economic health of Coral Gables	_
Overall quality of the transportation system (auto, bicycle, foot, trolley)	Э
overall quality of the transportation system (auto, breyere, loot, troney)	
in Coral Gables	5
Overall design or layout of Coral Gables' residential and commercial	
areas (e.g., homes, buildings, streets, parks, etc.) 1 2 3 4 5	5
Overall quality of the City utility infrastructure in Coral Gables	
(sanitary sewer, storm water) 1 2 3 4 5	5
Overall feeling of safety in Coral Gables	5
Overall quality of natural environment in Coral Gables 1 2 3 4 5	5
Overall quality of parks and recreation opportunities	5
Overall health and wellness opportunities in Coral Gables	5
Overall opportunities for education, culture, and the arts 1 2 3 4 5	5
Residents' connection and engagement with their community	5

3. Please indicate how likely or unlikely you are to do each of the following.

	Very likely	Somewhat likely	Somewhat unlikely	Very unlikely	Don't know	
Recommend living in Coral Gables to someone who asks	1	2	3	4	5	
Remain in Coral Gables for the next five years	1	2	3	4	5	

4. Please rate how safe or unsafe you feel:

•	Very <u>safe</u>	Somewhat <u>safe</u>	Neither safe nor unsafe	Somewhat unsafe	Very <u>unsafe</u>	Don't <u>know</u>
In your neighborhood during the day	1	2	3	4	5	6
In Coral Gables' downtown/commercial area						
during the day	1	2	3	4	5	6
From property crime	1	2	3	4	5	6
From violent crime	1	2	3	4	5	6
From fire, flood, or other natural disaster	1	2	3	4	5	6

5. Please rate the job you feel the Coral Gables community does at each of the following.

	EXCERENT	doou	ran	1 001	DOII t KIIOW	
Making all residents feel welcome	1	2	3	4	5	
Attracting people from diverse backgrounds	1	2	3	4	5	
Valuing/respecting residents from diverse backgrounds	1	2	3	4	5	
Taking care of vulnerable residents (elderly, disabled, homeless, etc.).	1	2	3	4	5	

6. Please rate each of the following in the Coral Gables community.

<u>Excellent</u>	<u>Good</u>	<u>Fair</u>	<u>Poor</u>	Don't know
Overall quality of business and service establishments in Coral Gables 1	2	3	4	5
Variety of business and service establishments in Coral Gables1	2	3	4	5
Vibrancy of downtown/commercial area1	2	3	4	5
Employment opportunities1	2	3	4	5
Shopping opportunities1	2	3	4	5
Cost of living in Coral Gables1	2	3	4	5
Overall image or reputation of Coral Gables1	2	3	4	5



7.	Please also rate each of the following in the Coral Gables commun					
	T	<u>Excellent</u>	<u>Good</u>	<u>Fair</u>		Don't know
	Traffic flow on major streets		2	3	4	5
	Ease of public parking		2	3	4	5
	Ease of travel by car in Coral Gables		2	3	4	5
	Ease of travel by public transportation in Coral Gables		2	3	4	5
	Ease of travel by bicycle in Coral Gables		2	3	4	5
	Ease of walking in Coral Gables		2	3	4	5
	Well-planned residential growth	1	2	3	4	5
	Well-planned commercial growth	1	2	3	4	5
	Well-designed neighborhoods	1	2	3	4	5
	Preservation of the historical or cultural character of the community	1	2	3	4	5
	Public places where people want to spend time	1	2	3	4	5
	Variety of housing options		2	3	4	5
	Availability of affordable quality housing	1	2	3	4	5
	Overall quality of new development in Coral Gables		2	3	4	5
	Overall appearance of Coral Gables		2	3	4	5
	Cleanliness of Coral Gables	1	2	3	4	5
	Water resources (waterways, canals, waterfronts, etc.)	1	2	3	4	5
	Air quality	1	2	3	4	5
	Availability of paths and walking trails		2	3	4	5
	Fitness opportunities (including exercise classes and paths or trails, et	cc.) 1	2	3	4	5
	Recreational opportunities		2	3	4	5
	Opportunities to attend cultural/arts/music activities	1	2	3	4	5
	Community support for the arts		2	3	4	5
	K-12 education		2	3	4	5
	Adult educational opportunities	1	2	3	4	5
	Sense of civic/community pride		2	3	4	5
	Neighborliness of residents in Coral Gables		2	3	4	5
	Opportunities to participate in social events and activities		2	3	4	5
	Opportunities to attend special events and festivals		2	3	4	5
			_	_		

8. Please indicate whether or not you have done each of the following in the last 12 months.

of diverse backgrounds......1

Openness and acceptance of the community toward people

and the contract of the contra			
<u>1</u>	<u> 10</u>	<u>Yes</u>	
Contacted the City of Coral Gables (in-person, phone, email, or web) for help or information	1	2	
Contacted Coral Gables elected officials (in-person, phone, email, or web) to express your opinion	1	2	
Attended a local public meeting (of local elected officials like City Commissioners or County			
Commissioners, advisory boards, town halls, HOA, neighborhood watch, etc.)	1	2	:
Watched (online or on television) a local public meeting	1	2	١,
Volunteered your time to some group/activity in Coral Gables	1	2	
Campaigned or advocated for a local issue, cause, or candidate	1	2	
Voted in your most recent local election	1	2	_ ;
Used trolley, metro-rail, or other public transportation instead of driving	1	2	
Carpooled with other adults or children instead of driving alone	1	2	
Walked or biked instead of driving	1	2	

9. Please rate the quality of each of the following services in Coral Gables.

	<u>Excellent</u>	Good	<u>Fair</u>	<u>Poor</u>	Don't know
Public information services		2	3	4	5
Economic development		2	3	4	5
Traffic enforcement		2	3	4	5
Street repair		2	3	4	5
Street cleaning		2	3	4	5
Street lighting		2	3	4	5
Sidewalk maintenance		2	3	4	5
Trolley or Freebee transit services		2	3	4	5
Land use, planning, and zoning		2	3	4	5
Code enforcement (weeds, abandoned buildings, etc.)		2	3	4	5
Garbage collection		2	3	4	5
Sanitary sewer services		2	3	4	5
Storm water management (storm drainage, dams, levees, etc.)		2	3	4	5
Power (electric) utility	1	2	3	4	5
Utility billing	1	2	3	4	5
Police services	1	2	3	4	5
Crime prevention	1	2	3	4	5
Ambulance or emergency medical services	1	2	3	4	5
Fire services	1	2	3	4	5
Fire prevention and education	1	2	3	4	5
Emergency preparedness (services that prepare the community					
for natural disasters or other emergency situations)	1	2	3	4	5
Preservation of natural areas (open space and conservation areas).	1	2	3	4	5
Coral Gables open space	1	2	3	4	5
Recycling	1	2	3	4	5
Yard waste pick-up	1	2	3	4	5
City parks	1	2	3	4	5
Recreation programs or classes	1	2	3	4	5
Recreation centers or facilities	1	2	3	4	5
Public library services	1	2	3	4	5
Overall customer service by Coral Gables employees					
(police, receptionists, planners, etc.)	1	2	3	4	5

${\bf 10.\ Please\ rate\ the\ following\ categories\ of\ Coral\ Gables\ government\ performance.}$

<u>Excellent</u>	<u>Good</u>	<u>Fair</u>	<u>Poor</u>	Don't know
The value of services for the taxes paid to Coral Gables	2	3	4	5
The overall direction that Coral Gables is taking1	2	3	4	5
The job Coral Gables government does at welcoming resident				
involvement1	2	3	4	5
Overall confidence in Coral Gables government1	2	3	4	5
Generally acting in the best interest of the community	2	3	4	5
Being honest1	2	3	4	5
Being open and transparent to the public1	2	3	4	5
Informing residents about issues facing the community1	2	3	4	5
Treating all residents fairly1	2	3	4	5 ;
Treating residents with respect1	2	3	4	5



1 1	Overall	how would	l vou rate the	quality of the	services nrovic	ded by each	of the following	,7
ιл	. Overan	. HOW WOULL	i vou rate ille	uuantv oi tiie	sei vices di ovid	ieu ny each	of the following	::

	<u>Excellent</u>	<u>Good</u>	<u>Fair</u>	<u>Poor</u>	Don't know
The City of Coral Gables	1	2	3	4	5
The Federal Government	1	2	3	4	5

12. Please rate how important, if at all, you think it is for the Coral Gables community to focus on each of the following in the coming two years.

Overall economic health of Coral Gables1	Very important 2	Somewhat important 3	Not at all important 4
Overall quality of the transportation system (auto, bicycle, foot, trolley)			
in Coral Gables1	2	3	4
Overall design or layout of Coral Gables' residential and commercial			
areas (e.g., homes, buildings, streets, parks, etc.)1	2	3	4
Overall quality of the City utility infrastructure in Coral Gables			
(sanitary sewer, storm water)1	2	3	4
Overall feeling of safety in Coral Gables1	2	3	4
Overall quality of natural environment in Coral Gables1	2	3	4
Overall quality of parks and recreation opportunities1	2	3	4
Overall health and wellness opportunities in Coral Gables1	2	3	4
Overall opportunities for education, culture, and the arts1	2	3	4
Residents' connection and engagement with their community1	2	3	4

13. Is your home currently on a septic tank system?

\sim	3. T			o	4
	NΩ	Iskin	to	Question	15

\mathbf{O}	Yes

14. The City estimates that over 7,000 single-family homes in Coral Gables are currently on septic tanks. Citywide septic to sewer conversion would require the construction of a large sanitary sewer network to convey the sewer flows to the County's system for disposal. It would also require the abandonment of the septic tanks and drain fields, and the rerouting of the private sewer lines to connect to the City's new sewer network. This conversion would help reduce the impact of future sea level rise and storm surge, which can cause septic tanks to fail and negatively affect our local water quality. Please indicate whether you agree or disagree with the following statements regarding the citywide septic to sewer conversion proposal.

	Strongly <u>agree</u>	Somewhat <u>agree</u>	Somewhat <u>disagree</u>	Strongly <u>disagree</u>	Don't <u>know</u>
This project should be a priority for the City of Coral Gables	1	2	3	4	5
I would support the implementation of this project, knowin	g				
that a significant proportion of the cost would be assumed l	бу				
individual residents through a special assessment	1	2	3	4	5

15. Are you employed by a business located in Coral Gables?

O NO O	O) No	\mathbf{O}
----------	---	--	------	--------------

16. Please indicate if you have done any of the following activities <u>in the downtown area</u> in the past six months. (Select all that apply.)

- O Dined at a Coral Gables restaurant
- O Visited a local financial institution (e.g., bank, insurance company)

O Shopped at a local store

O Visited a Coral Gables medical office

O Visited Giralda Plaza

- O Visited a local cultural institution (e.g., theatre, cinema, museum)
- O Visited Miracle Mile O None of these

17. How much of a source, if at all, do you consider each of the following to be for obtaining information about

Cutal dables:	Major	IVIIIIOI	NOL a	
	source	<u>source</u>	<u>source</u>	,
Local network and/or public access TV stations	1	2	3	
City website (coralgables.com)	1	2	3	
Social media (e.g., Facebook, Twitter, Instagram, etc.)	1	2	3	
City's weekly newsletter	1	2	3	
Mailed materials	1	2	3	
Advertisements (e.g., newspaper, online)		2	3	ı

O Don't know

The City of Coral Gables 2021 Community Survey

Our last questions are about you and your household.

Again, all of your responses to this survey are confidential and no identifying information will be shared.

D1.	In genera	l. how	manv	times	do	vou:
$\boldsymbol{\nu}$	III ECIICI U	1, 110 **	HILLIAM	umcs	uv	vou.

, , ,	Several <u>times a day</u>	Once <u>a day</u>	A few times <u>a week</u>	Every <u>few weeks</u>	Less often or never	Don't <u>know</u>
Access the internet from your home using						
a computer, laptop, or tablet computer	1	2	3	4	5	6
Access the internet from your cell phone	1	2	3	4	5	6
Visit social media sites such as Facebook,						
Twitter, Nextdoor, etc	1	2	3	4	5	6
Use or check email	1	2	3	4	5	6
Share your opinions online	1	2	3	4	5	6
Shop online	1	2	3	4	5	6

Share your opinions online	3	U
Shop online	5	6
O Excellent O Very good O Good O Fair O Poor D3. What impact, if any, do you think the economy will have on your family income in the next of Do you think the impact will be: O Very positive O Somewhat positive O Neutral O Somewhat negative O Very positive O Neutral O Somewhat negative O Neutral O Somewhat Neutral O Neutral O Somewhat Neutral O	5	6
Do you think the impact will be: O Very positive O Somewhat positive O Neutral O Somewhat negative O Very positive O Neutral O Somewhat negative O Neutral		
	months?	
D4. How many years have you lived in Coral Gables? D10. How much do you anticipate you	ery negative	;
 ○ Less than 2 years ○ 2-5 years ○ 6-10 years ○ 11-20 years ○ More than 20 years ○ Which best describes the building you live in? ○ One family house detached from any other houses ○ Building with two or more homes total income before taxes will be year? (Please include in your to money from all sources for all pyour household.) ○ Less than \$25,000 ○ \$25,000 to \$49,999 ○ \$100,00 ○ \$50,000 to \$74,999 ○ \$150,00 D11. Are you Spanish, Hispanic or La 	e for the curtal income ersons living 00 to \$99,99 000 to \$149,000 or more tino?	rrent ng in 19 1999
(duplex, townhome, apartment, or condominium) O Other O Other O Yes, I consider myself to be Spatatino Latino		ıic, or
O Rent O Own D12. What is your race? (Mark one or indicate what race you consider	yourself to	
D7. About how much is your monthly housing cost for the place you live (including rent, mortgage payment, property tax, property insurance, and homeowners' association (HOA) fees)? ○ Less than \$500 ○ \$2,000 to \$2,499 ○ \$500 to \$999 ○ \$2,500 to \$2,999 D13. In which category is your age?		

D8. Do any children 17 or under live in your household?

3 \$3,000 to \$3,499

3 \$3,500 or more

O No O Yes

O \$1,000 to \$1,499

3 \$1,500 to \$1,999

D9. Are you or any other members of your household aged 65 or older?

O No	\mathbf{O}	Yes
------	--------------	-----

O 45-54 years

D14. What is your gender?

O Female
O Male
O Identify in another way

O 55-64 years

65-74 years 75 years or older

O 18-24 years

Q 25-34 years

O 35-44 years

Thank you! Please return the completed survey in the postage-paid envelope to: National Research Center, Inc., PO Box 549, Belle Mead, NJ 08502